

## Program Infrastructure

in Tobacco Prevention and Control



## **Acknowledgements**

This guide was produced for the Centers for Disease Control and Prevention by the Center for Public Health Systems Science (CPHSS) at the Brown School at Washington University in St. Louis.

#### **Primary contributors:**

Stephanie Andersen, Laura Brossart, Sarah Moreland-Russell, Anne Shea, Paige Riegel, Heidi Walsh, Laura Edison, Laura Bach, Caitlin Ashby, Rachel Barth, Isaiah Zoschke, Erin Foster

#### Input was provided by:

Brian Armour, Monica Eischen, Karen Girard, Roy Hart, Sally Herndon, Rene Lavinghouze, Brian King, Chris Kissler, Judy Martin, Danny McGoldrick, Jane Moore, Tiffany Netters, Meg Riordan, Karla Sneegas, Deidre Sully, Michael Tynan, Renee Wright

#### Input for the case studies was provided by:

Karen Girard, Oregon State Tobacco Prevention and Education Program Chris Tholkes, Minnesota Office of Statewide Health Improvement Initiatives

## **Table of Contents**

Guide to the Reader	1
Making the Case	2
Brief History	3
How to	4
What is Program Infrastructure in Tobacco Prevention and Control?	4
Developing Program Infrastructure	6
Responsive Plans and Planning	6
Multilevel Leadership	13
Networked Partnerships	17
Managed Resources	21
Engaged Data	26
Providing Support	31
Case Studies	32
Case for Investment	36
Resources	38
References	41



## Purpose

The Centers for Disease Control and Prevention's (CDC) Office on Smoking and Health and the Center for Public Health Systems Science at Washington University in St. Louis are developing a set of user guides funded by the Centers for Disease Control and Prevention (contract 200-2015-87568) for the Best Practices for Comprehensive Tobacco Control **Programs—2014** (Best Practices 2014).<sup>1</sup>

The purpose of the user guides is to help tobacco control staff and partners implement evidencebased best practices by translating research into practical guidance. The guides focus on strategies (e.g., programs and interventions) that have shown strong or promising evidence of effectiveness. Recommendations in this guide are suggestions for programs working to achieve strong infrastructure. Programs can follow these recommendations according to their needs, goals, and capacity.

## Content

This user guide focuses on the critical role of program infrastructure in achieving and sustaining tobacco prevention and control goals. According to *Best Practices* 2014, "program infrastructure is the foundation that supports program capacity, implementation, and sustainability." In 2011, CDC developed the Component Model of Infrastructure (CMI), an evidence-based model that defines infrastructure in practical and actionable terms.<sup>1,2</sup> The CMI includes five core components of program infrastructure: Responsive Plans and Planning, Multilevel Leadership, Networked Partnerships, Managed Resources, and Engaged Data. As programs are increasingly challenged to secure funding and support, building a strong infrastructure becomes even more important to sustain programs and achieve goals.<sup>2,3</sup> This guide gives program staff and partners information on how to begin developing strong program infrastructure.

#### Links to More Information

Each instance of italicized, bolded blue text in the guide indicates a link to an additional resource or a page within the guide itself with more information. Website addresses for all of the blue resources noted throughout the guide are also included in the Resources section.

## Organization

- Making the Case: A brief overview of why it is important for tobacco control programs to develop a strong program infrastructure
- ► Brief History: How program infrastructure has become recognized as a critical foundation for tobacco prevention and control efforts
- ► How to: Strategies to develop and strengthen program infrastructure
- ➤ Providing Support: How tobacco control programs can support efforts to develop program infrastructure
- ➤ Case Studies: Real-world examples of how program infrastructure supports the work of tobacco control programs
- **Case for Investment:** Information that can be used to inform efforts to develop program infrastructure
- **Resources:** Publications, toolkits, and websites to help in infrastructure planning efforts

#### **Best Practices for Comprehensive** Tobacco Control Programs—2014<sup>1</sup>

The Infrastructure, Administration, and Management section in **Best Practices 2014** offers recommendations and guidance on managing an effective tobacco prevention and control program. The section describes why it is important for programs to invest in strong tobacco control infrastructure, explains the Component Model of Infrastructure, gives examples of how states have put the components into practice, and includes budget recommendations for developing and maintaining infrastructure.



## Making the Case for Program Infrastructure

Program infrastructure is the foundation that supports tobacco control program capacity, implementation, and sustainability. Investing in a stable foundation is critical for building a strong program, which is vital to achieve public health goals. As funding and overall support fluctuate, having a strong infrastructure becomes increasingly important to sustain program support and achieve program goals. Learn more about the core components of a strong program infrastructure on *page 4*.

#### **How the Core Components of Infrastructure Support Program Goals**

#### Responsive Plans and Planning

Tobacco control program plans help staff and partners develop effective strategies and make wise investments of resources.<sup>4</sup> Plans that are revised when new information becomes available or changes in the program's environment occur help programs adapt existing activities and launch new strategies.

#### Multilevel Leadership

Leadership at multiple levels can extend a program's reach and leverage resources for tobacco control efforts.<sup>2</sup> Leaders within the program contribute expertise and make day-to-day decisions about the program. Leaders of other chronic disease programs and partner organizations can help programs work toward common goals.

#### Networked Partnerships

Partnerships bring crucial skills and resources to tobacco control efforts, extending the reach and successes of programs.<sup>5</sup> Partnerships help build motivation, achieve goals, reduce risk, and win allies.<sup>6</sup>

#### ► Managed Resources

Obtaining, diversifying, and managing resources helps programs implement effective tobacco control strategies, even as overall support fluctuates. Developing skilled staff and partners helps avoid knowledge gaps and adapt to changing program environments.

#### Engaged Data

Collecting and analyzing data helps staff and partners understand how programs work, improve program quality, and make decisions about future activities.<sup>1,2</sup> Data can also help demonstrate effectiveness and communicate the importance of comprehensive tobacco control programs to the public.<sup>7,8</sup>



## **Brief History**

Traditionally, the term infrastructure describes the structures that support a society (e.g., roads, bridges, and railroads) and help distribute goods and services.9 The term can also describe the many components that support an organization's growth and achievement of goals. Infrastructure is the basic underlying framework of policies, financial and human resources, organizational structures, and communications channels that help programs develop and grow.<sup>10</sup>

The importance of program infrastructure can be easily overlooked. Emphasis is often placed on outputs or goals instead of building a strong foundation to reach those goals.<sup>3</sup> Budget constraints have led programs to be required to show results and cost-effective spending. Because many programs must track dayto-day activities, assess program results, and plan for sustainability, developing a strong infrastructure is now more important than ever.

The National Cancer Institute and American Cancer Society's American Stop Smoking Intervention Study for Cancer Prevention (ASSIST) was the first major federal investment in state tobacco control infrastructure. Running from 1991-1999, ASSIST combined evidence-based policy strategies and capacity building.<sup>11</sup> To build capacity, state tobacco control programs established coalitions, offered training and technical assistance, and shared resources among coalition members. 12 ASSIST showed that states that developed stronger program infrastructure to support the implementation of evidence-based strategies had lower cigarette consumption.<sup>11</sup>

The importance of infrastructure for public health programs has also been recognized by organizations like the Institute of Medicine and the U.S. Department of Health and Human Services. 13,14 According to Healthy People 2020, "Infrastructure is the foundation for planning, delivering, and evaluating public health."14 Developing a strong infrastructure helps sustain programs in an environment of increasingly tight budgets, out-of-date information systems, and inadequate staff capacity. 13,15

Even the tobacco industry has recognized the importance of infrastructure in preventing tobacco use initiation and promoting cessation.<sup>4</sup> An internal tobacco industry document dating from the early 1990s described the creation of an anti-smoking infrastructure in California as the biggest threat to industry interests in the state. 16 In response to growing recognition of the importance of strong program infrastructure, the CDC began encouraging states to develop assessment plans and improve infrastructure by focusing on building workforce skills, information and data systems, and organizational capacity.<sup>17</sup>

> **CC** Infrastructure is the foundation for planning, delivering, and evaluating public health. >>

> > - Healthy People 202014

In 2011, the CDC Office on Smoking and Health developed the Component Model of Infrastructure (CMI) using evaluation data from 18 state tobacco control programs.<sup>2</sup> Collected over three phases, the evaluation explored program infrastructure, capacity, progress toward outcomes, and sustainability. Development of the model also incorporated a literature review of diverse public health program infrastructure articles (e.g., asthma, diabetes, oral health, physical activity, HIV/AIDS, and mental health) and theories such as organizational development, sociology, and economics.<sup>2,3</sup> The model was refined with input from over 400 public health practitioners. The CMI includes five core components that make up program infrastructure: Responsive Plans and Planning, Multilevel Leadership, Networked Partnerships, Managed Resources, and Engaged Data. In 2014, the CMI was included in the recommendations for comprehensive tobacco control programs in Best Practices 2014.1



# What is Program Infrastructure in Tobacco Prevention and Control?

Program infrastructure is the foundation of all tobacco control programs. <sup>1,2</sup> Developing a strong infrastructure can help achieve public health goals, support program capacity and implementation, and sustain programs. <sup>1,18</sup> In the Component Model of Infrastructure (CMI), program infrastructure has five components:<sup>2</sup>

- Responsive Plans and Planning
- Multilevel Leadership
- Networked Partnerships
- Managed Resources
- Engaged Data

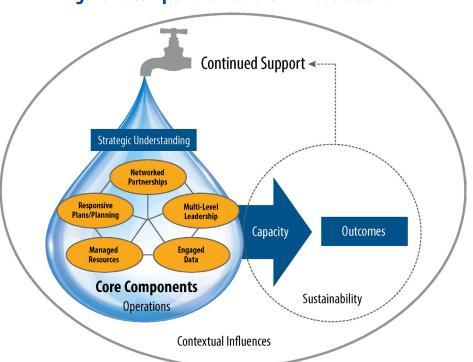
**Figure 1** below illustrates these five core components and how they relate to program outcomes and sustainability.

It also includes other supportive components that influence program infrastructure, such as *Strategic Understanding*, *Operations*, and *Contextual Influences*.<sup>2</sup> Understanding how these components affect program infrastructure is important to develop a strong foundation for tobacco control programs.

#### **Core Components**

#### **Responsive Plans and Planning**

Responsive Plans and Planning is the process of creating plans that guide the program's actions and goals. Programs often develop multiple plans, including a strategic plan, annual work plan, communications plan, evaluation plan, and sustainability plan. These plans are responsive because they are revised as new scientific evidence becomes available or shifts occur in the tobacco prevention and control landscape (e.g., emerging products). Responsive Plans can help develop effective strategies, inform hiring decisions, and make wise investments of resources.



**Figure 1. Component Model of Infrastructure** 

Source: Lavinghouze, Snyder, & Rieker<sup>2</sup>



#### Multilevel Leadership

Multilevel Leadership is the development of leadership at all levels that affect a program.2 Leaders may come from within the program (e.g., program staff) and outside the program (e.g., from other departments, the community, and partner organizations).2 These leaders create a vision for the program, inspire staff, and drive program success.2,19

#### **Networked Partnerships**

Networked Partnerships are diverse, strategic relationships made up of partners from different levels, organizations, and content areas.2 For instance, tobacco control program staff often partner with local, state, and regional programs; other chronic disease programs; state and national organizations; and federal partners, including CDC, to work toward program goals. Networked Partnerships work best when they are connected to each other and to the program.<sup>2</sup> These partnerships help programs build motivation, reduce risk, and win allies.<sup>6</sup> By including community representatives and populations most affected by tobacco use, partnerships will have the diverse perspectives that are critical to achieve health equity.

#### **Managed Resources**

Managed Resources are the funding and staff resources that are critical to carry out a program. Securing multiple funding sources and staff with diverse skills helps programs implement effective strategies even as budgets and staff levels change. Managing these resources effectively includes continuously training staff, providing technical assistance to partners, and ensuring funding stability, so that losing one funding source or staff person does not stop the program from making progress toward goals.2

#### **Engaged Data**

Engaged Data is data that is used by staff, partners, decision makers, and local programs to promote action, such as planning and improving tobacco control efforts.<sup>1</sup> Programs can use surveillance and evaluation data to guide program direction, understand how a program works, and make decisions about future activities.1 Sharing data with partners and decision makers can build support for programs by demonstrating their effectiveness and return on investment.20

#### **Supportive Components**

A program's infrastructure is also affected by outside supports and influences. Strategic Understanding is the term used to describe the ideas, guidelines, and thinking that support the development of program infrastructure.<sup>2</sup> For example, decision makers and the public may not feel that program infrastructure is a public health issue. Educating these groups about the importance of infrastructure for effective programs helps make the case for crucial infrastructure resources.

Operations includes all of the day-to-day work structures used to carry out the program, such as clearly defined staff roles and systems to communicate with staff and partners.<sup>2</sup> It also includes the structure of the agency that houses the program. A strong operations structure can help programs coordinate activities and manage resources.2

Contextual Influences are the broad cultural, political, economic, and social priorities of the environment in which the program works.<sup>2</sup> For example, the way a community views tobacco use and its level of support for tobacco control efforts are important influences on a program's success. While these factors are often unpredictable and difficult to measure, it is important for staff to think about and prepare for how these influences may affect their programs.2

#### **Capacity**

Capacity is the program's ability to implement tobacco control strategies. 1,2 Developing program infrastructure builds capacity to take advantage of opportunities and defend against threats to achieving program goals. For example, it is important for programs to be able to act quickly when funding opportunities appear.

#### **Continued Support**

Continued Support is used to describe the resources that sustain a fully-functioning program infrastructure. It can take many forms and may include financial support, technical support, or support from decision makers, the media, or the public. Continued support is critical to sustain program infrastructure so the program can continue to achieve its goals.2



## Developing Program Infrastructure

To build a strong foundation for tobacco control programs, it is important to develop all five infrastructure components.¹ Developing the components is not a step-by-step process. Building infrastructure in one area supports and reinforces the development of other areas. Programs that focus on developing all of the components are better prepared to take advantage of opportunities and defend against threats to achieving their goals.¹ **Table 1** below describes ways programs can strengthen each of the core components of program infrastructure, which are described in more detail throughout this guide.

#### **Responsive Plans and Planning**

Responsive Plans and Planning is the process of creating plans that guide the program's actions and goals.<sup>2</sup> Plans lay out the program's mission, vision, goals, objectives, and strategies.<sup>21</sup> Staff and partners work together to develop plans, creating shared responsibility for program activities. Programs often develop multiple Responsive Plans, including a strategic plan, annual work plan, communications plan, evaluation plan, and sustainability plan.

Responsive Plans also evolve over time.<sup>2</sup> They are revised to respond to new information and changes in the program's environment and tobacco control landscape, such as changes in scientific evidence, health department priorities, funding levels, or public support.<sup>1,2</sup>

**Table 1. Example Program Activities for Each Core Infrastructure Component** 

Core Component	Program Activities
Responsive Plans and Planning Create plans that guide the program's actions and goals.	<ul> <li>Gather and analyze data before planning.</li> <li>Develop multiple plans (<i>e.g.</i>, strategic plan, communications plan, evaluation plan, and sustainability plan).</li> <li>Communicate plans to stakeholders and the public.</li> <li>Review plans regularly and revise them if needed.</li> </ul>
Multilevel Leadership  Develop leadership at all levels that affect the program.	<ul> <li>Identify ways leaders can contribute.</li> <li>Develop new leaders.</li> <li>Adjust leaders' responsibilities as the environment changes.</li> </ul>
Networked Partnerships Work with partners from different levels, organizations, and content areas.	<ul> <li>Develop purposeful partnerships.</li> <li>Partner with diverse stakeholders.</li> <li>Engage partners to achieve goals.</li> <li>Evaluate partnerships.</li> </ul>
Managed Resources Strengthen funding and staff resources.	<ul> <li>Ensure funding stability.</li> <li>Direct funds to strategies with the greatest impact.</li> <li>Share positions and resources.</li> <li>Communicate program successes.</li> <li>Develop staff competencies.</li> <li>Train staff and partners.</li> </ul>
Engaged Data Use data to plan and improve program efforts.	<ul> <li>Engage stakeholders in using data.</li> <li>Understand the program and choose questions before collecting data.</li> <li>Gather credible data.</li> <li>Develop conclusions.</li> <li>Share results and ensure use.</li> </ul>





Developing Responsive Plans takes time and resources, but can help program staff select effective strategies, make good hiring decisions, and make wise investments of resources.4 Programs with less planning experience may want to consider an outside consultant to help make the process a success.<sup>22</sup>

#### The Importance of Responsive Plans and Planning in Program Infrastructure

Responsive Plans are important tools for developing a strong program infrastructure. When programs plan ahead for how they will support existing activities and keep experienced staff if funding changes, they make the most of their financial and staff resources (or Managed Resources). Developing Responsive Plans can also help programs identify the resources that are critical for gathering Engaged Data, such as staff and funding for data collection.

The planning process puts the components of infrastructure into action. Planners use Engaged Data to decide whether past strategies have been successful or whether the program should pursue new ideas. Involving Networked Partnerships in planning creates buy-in, enthusiasm, and momentum for tobacco control efforts.<sup>2</sup> Partners also gain a better understanding of their roles and responsibilities to carry out the program.<sup>2</sup> Planners can include organizations that have a stake in program results and those most affected by tobacco use, such as the LGBT community or members of certain racial and ethnic groups.<sup>23</sup> Asking these partners to define

their goals for the program strengthens Responsive Planning and increases their support for the program.23

It is also important to include Multilevel Leaders in planning. The knowledge, creativity, and talents of leaders inside and outside the program strengthens Responsive Plans.24 Leadership support can also encourage

staff to take planning seriously and make sure that the program will have enough resources to carry out the plan.<sup>25</sup> Once plans are developed, leaders guide how plans are carried out, share progress with partners, and make sure the program is working toward its goals.

#### **Developing Responsive Plans and Planning Understanding the Different Plans**

When programs begin planning, they often focus on creating a strategic plan. Though the strategic plan is an important long-term tool that can help staff decide the direction of their program, it is not the only plan important to program infrastructure. Other program plans often draw goals from the strategic plan, but also include important goals of their own.<sup>2</sup> Programs often develop multiple plans, including:

- Strategic Plan
- Annual Work Plan
- Communications Plan
- **Evaluation Plan**
- Sustainability Plan

Plans do not have to be developed separately. Developing the plans is a continuous, integrated process.



#### Strategic Plan

The strategic plan sets goals and objectives that supports the program's mission and respond to its environment (*e.g.*, available funding and community demographics). In tobacco control programs, the strategic plan is often called the comprehensive state tobacco control plan.¹ It describes the problem of tobacco use in the state, strategies for addressing the problem, the program's goals and objectives, baseline data and benchmarks for progress, and key partners who will carry out the plan.² The strongest plans combine state and community partners' programs, goals, and strategies into a single plan and include goals and strategies to reduce tobacco-related disparities.² Learn about integrating tobacco control and other chronic disease strategic plans on *page 10*.

Although the strategic plan lays out a long-term vision for the program, it typically covers a specific period of time, usually 3 to 5 years. <sup>4,22</sup> It is a dynamic document that is revised as the program's priorities, resources, or environment change. During the planning process, partners and leaders decide which activities can be carried out with the program's current resources and which activities could be accomplished if more resources become available. Learn more about the elements of a strategic plan on *page 9*.

#### **Annual Work Plan**

The annual work plan lists objectives, priority populations, activities, start and end dates, and the people responsible for carrying out each activity.<sup>29</sup> It is used by staff to carry out the strategies that the program will use to achieve objectives.<sup>30</sup> An annual work plan is important because organizational and community priorities will likely change over the period covered by the strategic plan.<sup>30</sup>

The annual is aligned with the long-term goals, objectives, strategies, and timeline that have been developed as part of the strategic plan and describes the strategies that will be used each year to move the program toward its long-term goals.<sup>31</sup> Some program goals will be new. To meet these goals, the annual work plan will likely include strategies for obtaining new resources.<sup>31</sup> For more information, see CDC's *Work Plan Template*.<sup>32</sup>

#### **Communications Plan**

The communications plan guides how health communications strategies (*e.g.*, paid and earned media strategies) will be carried out to help achieve program goals.<sup>33</sup> This plan complements the comprehensive state tobacco control plan and can help staff choose effective strategies, set priorities, assign responsibilities, create a timeline, and assess progress toward communications goals.<sup>33</sup> The communications plan is most useful if it answers these important questions:<sup>34</sup>

- Why do you want to communicate?
- Who do you want to communicate with?
- What do you want to communicate?
- How do you want to communicate it?
- What channels will you use for communication?

The communications plan describes the messages, products, and intended audiences for the program's communications campaigns.<sup>33</sup> It also details how the program will leverage national campaigns and new evidence, build local communications capacity, and use health communications strategies to reduce tobacco-related disparities. The communications plan also likely includes detailed annual work plans. The purposes, audiences, messages, and channels for communications may change over time, so it is best if the communications plan is revised regularly.<sup>34</sup>

#### **Evaluation Plan**

The evaluation plan is "a written document that describes how you will monitor and evaluate your program, as well as how you intend to use evaluation results for program improvement and decision making."35 The plan describes what, how, and when data will be collected.<sup>26,35</sup> It is an important tool to create a shared understanding among partners and decision makers of how the evaluation will be used to improve the program and achieve outcomes.<sup>35</sup> For instance, evaluation results can help develop future objectives and strategies that may be included in the strategic plan.31,35 The evaluation plan covers all parts of the program and typically spans multiple years.1 When writing the evaluation plan, it is critical to include those who have an interest in the program's outcomes, such as community partners, grantees,



#### A CLOSER LOOK: Elements of a Strategic Plan

Strategic plans are used by all kinds of organizations, within and outside of tobacco control. The format of the strategic plan can vary, but typically includes several common elements. Planners can include the following sections:



#### Letter of Introduction

The strategic plan can begin with a public letter from the director or leader of the program.<sup>22</sup>

#### Executive Summary

This one- to two-page summary describes the planning process and the strategies that the program will use to reach its goals.31 It also describes how the plan will be implemented, communicated, and evaluated.31

#### Mission, Vision, and Guiding Values

This section describes the program's purpose, the principles and beliefs that guide its work, and its vision for the future.22

#### Data Sources

This section lists sources for internal data (i.e., data about the program and how it works) and external data (i.e., data about people served by the program).31 Planners analyze this data to develop the rest of the strategic plan.31

#### SWOT Analysis

This section includes a summary of the findings from a SWOT (i.e., Strengths, Weaknesses, Opportunities, Threats) analysis.<sup>36</sup> Information from the SWOT analysis helps planners brainstorm questions about the program and develop objectives. Learn more about SWOT analysis on page 11.

#### Goals and Objectives

This section includes program goals, objectives, and key outcome indicators to measure progress.<sup>37,38</sup> Some programs display this information in a logic model.<sup>39</sup> Learn more about logic models in the CDC workbook, Developing an Effective Evaluation Plan.35

#### Program Strategies

This section describes the approaches that the program will take to achieve its goals.<sup>31</sup> It also gives a rationale and timeline for carrying out each strategy.31

#### Plan for Review

This section includes a schedule to review the plan at least annually and use the results to revise the program's activities and goals.<sup>27</sup>

#### Appendices

This section includes any supporting documents from the planning process, including a list of all the people who helped create the plan, dates and times of planning meetings, and the full SWOT analysis.<sup>22</sup>



elected officials, and community members.<sup>35</sup> For more information, see the CDC workbook, *Developing an Effective Evaluation Plan*.<sup>35</sup>

#### Sustainability Plan

The sustainability plan maps out how the program will maintain or increase funding and sustain tobacco control achievements.<sup>27</sup> The sustainability plan includes the program's sustainability goals. These goals are specific, measurable changes to increase the program's capacity for sustainability in areas like support for the program, funding stability, partnerships, organizational capacity, program adaptation, program evaluation, communications, and strategic planning.<sup>40,41,42</sup> The plan also includes action steps to reach each sustainability goal and the staff, partners, resources, and time needed to do so.<sup>41,43</sup> Partners are essential to create the infrastructure to sustain programs, and their involvement and input during the development of the sustainability plan is crucial.<sup>2</sup>

#### **Steps for Responsive Planning**

Many different approaches can be used to develop program plans. The National Association of County & City Health Officials resource, *Mobilizing for Action through Planning and Partnerships (MAPP) Framework*, is one example. 44 The best approach for a program depends on its unique goals and complexity.

Programs can use the following steps as a general guide to develop each of the plans listed on *page 7*:<sup>22,31</sup>

- Prepare: Lay the foundation for planning.
- Assess: Gather and analyze data.
- Create: Develop the plan.
- Share: Communicate the plan.
- Implement: Put the plan into action.
- Review: Revise the plan.

These steps do not have to be completed in order. To be truly responsive, it is critical that plans are revised regularly and programs revisit steps as new issues arise.<sup>2</sup>

#### PREPARE: Lay the Foundation for Planning

In this step, program staff and stakeholders decide on the purpose of the plan, develop a timeline to complete the plan, and determine the staffing and other resources needed for planning.<sup>31</sup> Planning may be completed over a few intensive days or take several months, depending on the amount of data to be reviewed and how much discussion is needed.<sup>22</sup>

Program staff also decide which stakeholders to involve in planning.<sup>22</sup> The planning process is collaborative and incorporates input from many sources, such as staff, partners, community members, and grantees. Programs that involve diverse partners from the start of planning

#### **Integrating Tobacco Control and Chronic Disease Strategic Plans**

Strategic plans can integrate chronic disease prevention and tobacco control goals in areas where they overlap.<sup>27</sup> Tobacco use combined with other risk factors such as an inactive lifestyle, poor diet, heart disease, high blood pressure, or diabetes poses a greater risk and poorer prognosis for many chronic diseases than the sum of each individual risk.<sup>1</sup> Coordinating chronic disease and tobacco control efforts can reduce tobacco-related disease, reach more people by pairing tobacco control with other public health activities, and reduce the combined effect of tobacco use and chronic disease risk factors.<sup>1</sup>

Chronic disease staff can help develop tobacco control plans to make sure objectives align and identify ways to strategically collaborate on program and policy development. <sup>45</sup> Jointly developed plans show that program cooperation is necessary and normal. <sup>45</sup> They can incorporate both tobacco control and chronic disease priorities, pool funding for common objectives, and coordinate critical resources. <sup>46</sup> It is also important for programs and chronic disease partners to periodically assess integration progress. <sup>45</sup>



can secure more resources and achieve greater results.4 It is important for partners to know how much time they will be expected to commit to planning.<sup>31</sup> Partners may be involved in every planning discussion or only weigh in on topics that fit their interests.31

A committee or workgroup can help oversee the planning process and make decisions.<sup>22,31</sup> The committee may be a small or large group (e.g., 5 to 12 members), depending on the size of the program.<sup>22</sup> It is helpful to appoint a chairperson who is committed to and understands the organization. Staff with less planning experience may want to choose an outside consultant to lead the planning process. A skilled chairperson has strong communication and organizational skills, the ability to lead a committee, and no actual or perceived conflicts of interest.<sup>47</sup> Many organizations have limited time for planning. The committee can draft a clear timeline and task list to make sure planning is completed.

#### ASSESS: Gather and Analyze Data

During this step, the planning committee collects and analyzes data to develop the objectives and goals of the plan. Data may come from internal or external sources.31 For example, staff may gather internal data about the program (e.g., existing program infrastructure) and external data about the population served by the program (e.g., tobacco use data).

The committee reviews and summarizes this information in a report shared with everyone involved in the planning process. The planning committee may also complete a SWOT analysis (see Figure 2 on the right) to assess the program's strengths and weaknesses.<sup>31</sup> By gathering this information in advance and involving diverse stakeholders in the process, planners are better equipped to set realistic goals and objectives. The planning committee often decides at this stage that past strategies were not effective and that by redirecting efforts, the program's activities could be much more successful.48

#### **CREATE: Develop the Plan**

In this step, the planning committee writes the plan.<sup>31</sup> Many programs hold a stakeholders meeting to kick off the planning process and start developing the plan in as much detail as possible. This inclusive meeting is

Figure 2. Elements of SWOT Analysis

	Helpful	Harmful
Internal	S Strengths What does the program do well?	Weaknesses In what ways is the program lacking?
External	Opportunities  What outside factors help achieve program goals?	Threats What outside factors block achievement of program goals?

Source: Adapted from Centers for Disease Control and Prevention<sup>36</sup> and the Minnesota Department of Health<sup>49</sup>

especially important to create a plan that will effectively address health equity and include more than just what the program can manage itself. Using data and analysis from the last step, stakeholders outline new goals, objectives, key outcome indicators, and strategies. Goals are the broad, long-term changes that the plan helps the program achieve.<sup>22</sup> Objectives are realistic, measurable steps taken to achieve goals.<sup>50</sup> To develop objectives, the committee can apply the SMART (Specific, Measurable, Achievable, Relevant, Time Bound) approach.<sup>51</sup> Strong, clear objectives fulfill all SMART components (see an example of a SMART objective on page 12). The committee also selects indicators to measure progress toward goals. CDC's Office on Smoking and Health has several workbooks to help programs select goals and key outcome indicators, including:

- Preventing Initiation of Tobacco Use: Outcome Indicators for Comprehensive Tobacco Control Programs—2014<sup>37</sup>
- Promoting Quitting Among Adults and Young People: Outcome Indicators for Comprehensive Tobacco Control Programs—2015<sup>38</sup>



#### **Example of a SMART Objective**

#### **Specific:**

"Decrease the number of pharmacies in the tri-state area selling tobacco products..."

#### Measurable and Achievable:

"by 10%, from 80% to 70%..."

#### **Relevant:**

"to decrease both retailer density and youth exposure to tobacco advertising..."

#### **Timebound:**

"by June 1, 2016."

Strategies are the approaches used by the program to achieve its goals and objectives.<sup>31</sup> Effective strategies take advantage of program strengths.<sup>31</sup> For example, a strategy to decrease the number of pharmacies that sell tobacco products could draw on existing *Networked Partnerships* with community groups or city officials.

Program activities put the strategies into action. Developing a written timeline helps the program keep staff accountable and activities on track. Effective timelines are clear, current,

and include dates for activities and data collection.

#### SHARE: Communicate the Plan

In this step, the plan is shared with partners and stakeholders.<sup>31</sup> It is important that information shared about the plan is useful and easy to understand.<sup>31</sup> Staff can tailor communications by taking into account the priorities of different stakeholders and the information that will be most useful to each group. Details

about the plan can be shared in reports, executive summaries, or fact sheets. It is best to share plans as soon as possible after they are created.<sup>31</sup>

Sharing the plan holds the program and partners accountable for completing the plan's strategies and activities. This step can be revisited whenever new or updated results of the program are available. Sharing progress shows stakeholders that the time and resources used to develop the plan were worthwhile. 22

#### IMPLEMENT: Put the Plan into Action

In this step, the plan's strategies are put into action.<sup>31</sup> The annual work plan guides implementation and is shared with everyone involved. The planning chairperson can also make sure that staff and partners have the resources to complete their activities.<sup>31</sup> If gaps in knowledge or skills exist, professional development or training may be helpful.<sup>31</sup> At meetings, time can also be set aside for program staff to report on the status of tasks and celebrate achievements.

#### **REVIEW: Revise the Plan**

Plans sometimes cover a long timeframe and may need to be revised based on changes to the program's environment.<sup>22</sup> Staff can monitor the implementation of each plan and revise them regularly (*e.g.*, every six months). Programs can use evaluation results to identify outcomes that are not being achieved and activities that are ineffective.





#### **Multilevel Leadership**

Multilevel Leadership is the development of leadership for efforts at all levels that affect a tobacco control program.<sup>2</sup> Tobacco control efforts benefit from leaders within the program, such as program staff, and outside the program, such as members of the community or staff from partner organizations.<sup>2</sup> Figure 3 below shows examples of leadership at multiple levels of a tobacco control program. Depending on the tobacco control strategy the program is pursuing, the program may want to include leaders from other organizations outside of tobacco control, such as health systems personnel or staff from other government agencies like the department of revenue, the state mental health agency, or state law enforcement.

To achieve tobacco control goals, it is important that programs actively engage leaders at every level.<sup>2,52</sup> Multilevel leaders create a vision for the program, inspire staff, and drive program success.<sup>2,19</sup> They create a work environment that is empowering, efficient, and task-oriented. Successful leaders are open to innovation and risk taking and see developing new leaders as important to sustain the program.<sup>2</sup>

The program manager is often considered a key leader. However, developing leadership among other program staff can deepen their commitment to program goals and ensure that transitions are smooth when staff changes occur.<sup>2</sup>

It is also important to develop leaders from outside the program. Leaders may work for other programs with related goals (e.g., chronic disease prevention

**Community Leadership Elected Officials** Businesses Non-profit Organizations **Community Organizations** Schools & Colleges Teachers Public Housing Authorities Parents Youth & Young Adults **Public Health Leadership Partner Organizations Centers for Disease Control and Prevention Organizational** Leadership Leaders outside of **Chronic Disease Program** the tobacco control State Health Department program **Program Leadership** Tobacco Control Program Manager Leaders within the Individual tobacco control Leadership program Tobacco Control **Program Staff** 

Figure 3. Multilevel Leaders Who Contribute to Tobacco Control Efforts

Source: Adapted from Avolio & Bass<sup>53</sup>



programs), hold higher positions of authority in the health department or organization where the program is located, or work in partner organizations. They may also be members of the community served by the program, decision makers, or other stakeholders. Involving partners as leaders gives them a stake in the program's success while giving the program a broader perspective. External leaders also inspire motivation and build momentum, which in turn helps internal program leaders.

## The Importance of Multilevel Leadership in Program Infrastructure

Multilevel leaders guide the development and maintenance of the core components of infrastructure.<sup>2</sup> Leaders use *Engaged Data* to guide *Responsive Planning* and *Managed Resources*, helping the program plan for funding and staff needs and respond to changes like staff turnover. Involving staff in creating *Responsive Plans* and using *Engaged Data* creates ownership and develops staff as leaders.

Developing leaders outside the program also strengthens program infrastructure. External leaders contribute to *Networked Partnerships* and *Managed Resources* by building a broad base of support for the program and adding new ideas, skills, and resources to help achieve program goals. Leaders from outside the program also strengthen *Responsive Planning*.<sup>3</sup> Involving diverse leaders in planning can bring in new perspectives and help planners recognize changes in the program's environment.

#### **Developing Multilevel Leadership**

How a program approaches leadership is often deeply rooted in the organization's culture. Although changes to how a program structures leadership take time and dedication, staff can begin developing *Multilevel Leadership* by focusing on:

- Responsibilities of effective leaders
- Leadership roles important for an effective tobacco control movement
- Strategies for developing new leaders
- Responsive leadership in stable and unstable environments

#### **Responsibilities of Effective Leaders**

Leaders make important contributions to program success. Effective leaders develop the program's vision and create a road map to get there.<sup>54</sup> They are also skilled communicators who maintain open and effective communication with other leaders, team members, and communities to inspire others, establish the program's credibility, and build relationships.<sup>54,55</sup>

Effective leaders are also responsible for strengthening the program's infrastructure. For example, leaders can secure resources and funding by sharing the program's vision with external partners and community members. Sharing goals and achievements can also increase program visibility, accountability, and sustainability. It is unlikely that one leader can fulfill all of the leadership responsibilities important for a successful program. Developing leaders with diverse skills and perspectives means that responsibilities can be shared among several leaders, making the program more relevant and effective.

#### **Responsibilities of Leaders**

Effective leaders contribute to program infrastructure by:

- Guiding Responsive Planning<sup>1</sup>
- Creating an effective communications system internally, across chronic disease programs, and with partners<sup>1</sup>
- Recruiting, developing, and managing staff and other resources efficiently<sup>1</sup>
- Inspiring staff commitment to program goals through personal commitment to these goals<sup>56</sup>
- Making sure staff have the skills to implement the program<sup>1,57</sup>

Using *Engaged Data* to educate the public and decision makers on the importance of comprehensive tobacco control programs<sup>1</sup>



#### **Leadership Roles**

Successful tobacco control efforts bring leaders with different leadership styles and skill sets to the table.<sup>62</sup> Leadership style is the way in which a leader achieves his goals, for example how he sets out to complete a task, mobilize support, or deal with a problem.<sup>63</sup> Many types of leaders are important for tobacco control efforts:62

- Visionaries: Leaders who aim high, take risks, and challenge what is possible
- Strategists: Leaders who determine what is realistically achievable, anticipate obstacles, and develop a plan to achieve goals
- Statespersons: Leaders who bring credibility to and raise awareness of the importance of tobacco control efforts
- Experts: Leaders who make sure strategies are based on credible scientific evidence

- Strategic communicators: Leaders who translate complex information to build support among the program's stakeholders and the public
- Movement builders: Leaders who focus on building external support, resolving organizational conflict, and encouraging people to share their opinions
- Outside sparkplugs: Leaders outside the program who start movements and keep them energized
- Inside advocates: Leaders who are skilled negotiators and understand the policy process

No single leader can fulfill all of these roles.<sup>54</sup> Programs benefit from leaders that can fill each of these leadership roles at different times. Recognizing these skills in current leaders and recruiting multilevel leaders to fill gaps can make sure the program is prepared for multiple leadership needs.





#### **Strategies for Developing New Leaders**

It is important that leaders devote some of their time to developing new leaders. Preparing new leaders and preserving knowledge during leadership transitions is a proactive way to support program infrastructure and sustainability. <sup>58,59</sup> Planning for leadership changes ensures that the program will continue to make progress toward its goals without interruption when leaders leave their positions. <sup>58</sup> Advance preparation for how changes in leadership will occur is particularly important if a leader leaves unexpectedly.

Though there can be risks in inviting inexperienced staff to take on more responsibility, for instance encouraging an inexperienced person to lead a meeting or event, developing new leaders is a long-term investment in the program. So Some people may not view themselves as leaders, and it may be helpful to point out the other informal leadership roles they already hold (*e.g.*, coaching or motivating others to complete tasks). Delegating smaller tasks to future leaders can help boost the confidence of those who are "leaders in training."

Cultivating external leaders is also important to develop leadership for tobacco control efforts. They inspire staff and bring new ideas, expertise, and resources. To develop external leaders, program staff can focus on finding and nurturing champions.<sup>2</sup> These champions may be existing partners who are ready to take on a larger role or new connections with similar interests. Educating community members and decision makers about the impact of comprehensive tobacco control programs can encourage new champions to get involved.

Champions are critical to build support for new tobacco control initiatives. For instance, the Utah and Oregon tobacco control programs identified champions to help establish tobacco-free policies in substance abuse and mental health treatment centers. <sup>61</sup> The champions included treatment center directors, local health department staff, nonprofit organization staff, and treatment center clients. <sup>61</sup> These knowledgeable and respected individuals were able to correct misunderstandings about treatment issues, which helped gain credibility and support from center directors. <sup>61</sup>

### Responsive Leadership in Stable and Unstable Environments

Some programs work in stable, predictable environments. Predictable environments are orderly, structured, and have secure funding and administrative support. Other program leaders may be challenged by uncertain political, administrative, and economic times. As the stability of the environment changes, the responsibilities of leaders will change.<sup>64,65</sup>

In stable environments, leaders guide the work of program staff, communicate expectations, and motivate the team to reach its goals.<sup>65</sup> Leaders can also keep partnerships strong and communicate program successes to stakeholders. In a stable environment, stagnation within a program can easily go unnoticed. It is helpful if leaders watch for signs the program has stopped gaining momentum and progressing toward goals.

Programs often work in unstable environments with uncertain, changing conditions. <sup>52</sup> To meet these challenges, a leader's first responsibility is to use *Engaged Data* to identify instability and adapt the program as needed. Leaders can support the program by encouraging team creativity and being flexible enough to adapt to changes. <sup>52</sup> It is important that they reassess resources often and reach out to partners to create new ways that the program and partners can support each other. In unstable environments, it is important for leaders at all levels to communicate with each other often. *Multilevel Leadership* gathers information from multiple sources so that programs can be aware of changes to the environment as soon as they occur.



#### **Networked Partnerships**

Networked Partnerships are diverse, strategic relationships made up of partners from different levels, organizations, and content areas.<sup>2</sup> For instance, tobacco control program staff often partner with local, state, regional, and national organizations; programs in other states; and chronic disease programs to work toward program goals. Partners may work toward a common goal or mission, but each partner may fulfill different roles.<sup>2</sup> Networked Partnerships work best when they are connected to each other and to the program.<sup>2</sup>

Networked Partnerships help build motivation, achieve goals, reduce risk, and win allies.<sup>6</sup> Partnerships strengthen programs by:

- Educating the public about the importance of tobacco prevention and control
- Increasing awareness of changes in the community
- Reducing duplication of efforts and resources
- Increasing access to community information and decision making
- Developing cultural competency
- Increasing accountability
- Offering new financial support

## The Importance of Networked Partnerships in Program Infrastructure

Networked Partnerships contribute to program infrastructure by providing critical resources to plan, implement, sustain, and expand programs. For example, partners may have skills beyond those of program staff. They may be able to offer training and technical assistance to staff and other partners. They can also contribute to Managed Resources by providing financial support and sharing knowledge with the program.

Networked partners add to *Multilevel Leadership* and contribute to and carry out *Responsive Plans*. Partners also



help use *Engaged Data* to achieve program goals. Partners work with program staff to decide what data to collect, review data, and put recommendations into action.

#### **Creating Networked Partnerships**

To incorporate *Networked Partnerships* into their programs, staff can focus on four main goals:

- Developing purposeful, strategic partnerships with key partners, rather than a large number of partners<sup>2</sup>
- Partnering with diverse groups, including partners who do not usually work in tobacco control
- Working with partners to achieve goals
- Evaluating partnerships for strengths, outcomes, and areas for improvement

#### **Developing Partnerships: Quality over Quantity**

Having the right partnerships helps achieve tobacco control goals; having the wrong partnerships can divert time and energy and set back a program's goals. Before developing *Networked Partnerships*, it is important to decide what kinds of partnerships will result in a more effective program. High quality partnerships include:<sup>6,66</sup>

- Open and frequent communication
- Sensitivity to each partner's priorities, goals, and culture
- Mutual trust and respect
- Shared stake in the process and outcome



- Ability to manage potential conflict and work with others
- Willingness to cross disciplinary or organizational boundaries
- Shared mission and passion

Building relationships with commitment and trust takes time.<sup>2</sup> Inadequate funding, limited organizational capacity, unequal sharing of responsibilities, and conflicting interests can challenge partnerships.<sup>66</sup> Conflicts caused by miscommunication, differing missions, and disagreements over ownership or funding arrangements can also damage partnerships. *Networked Partnerships* can work to avoid challenges by developing clear expectations and responsibilities.

#### **Partnering with Diverse Stakeholders**

Networked Partnerships include non-traditional partners who do not typically work on tobacco control issues. Joining forces with people from different backgrounds adds credibility and new perspectives to tobacco control efforts. 66 These partners could include community organizations, youth organizations, local businesses, members of the media, housing authorities, neighborhood associations, or organizations working on other issues that share common goals (e.g., chronic disease prevention). It is also important to include representatives from populations most affected by tobacco use and the organizations that serve them. Reaching out beyond the "usual suspects" to include non-traditional partners in tobacco control efforts adds these benefits:

- New skills and knowledge to help programs achieve their goals
- A greater understanding of the community and the problem
- Valuable connections for those already working in tobacco control
- Wider promotion of tobacco control efforts

In a small state, partners may be called upon often by many parts of the public health system. Programs must understand partner time constraints and choose their partners strategically. Giving partners as much notice as possible can help them make room in their schedule for program activities.<sup>67</sup>

Many examples of unique partnerships exist in public health. For example, New York City developed a broad coalition for its efforts to reduce access to cheap tobacco and reduce youth access to tobacco products at the point of sale.<sup>68</sup> The coalition included organizations traditionally involved in tobacco control and new partners. For example, other city departments were part of the coalition, such as the Department of Finance, which enforces cigarette tax laws. The partnership was based on the idea that illegal cheap tobacco "wasn't just a finance issue but...a health issue."68 The city also partnered with local businesses, connecting with retailers through other partners whose membership included business owners. This resulted in a partnership with a tobacco retailer in the Bronx who testified in support of point-of-sale policies at a public hearing.

In some cases, *Networked Partnerships* are formed between organizations with different rules, interests, or levels of power.<sup>69</sup> For example, over 1,000 voluntary,

#### **Dealing with Conflict**

Working with diverse partners can present special challenges for *Networked Partnerships*. Following these recommendations helps prevent conflicts from limiting a partnership's ability to achieve tobacco control goals:<sup>70</sup>

- Balance representation of stakeholders to encourage respect for different opinions.
- Set ground rules for meeting behavior, attendance, and decision making.
- Look for shared interests when people will not change stated positions.
- Keep differences of opinion from becoming personal attacks.
- Agree on and use objective criteria to make decisions.
- When serious conflicts occur, focus on areas where some agreement exists instead of on tough sticking points.



professional, and community organizations partnered with Canada's 10 provincial health departments to develop a national strategy to prevent cardiovascular disease.69 The collaboration formed a coalition called Health Canada, which coordinated the country's resources to act together on problems too complex for one organization to tackle alone.71 Although the coalition was formed to prevent cardiovascular disease, it increased capacity for general health promotion and disease prevention.69

With the direction and support of the state office, local programs can be a fundamental part of program infrastructure and vital partners in achieving goals. Local programs have diverse relationships and resources that can be useful to state programs, including connections with community leaders who give insight into the community.72 In turn, states can help local programs by providing access to data, expert guidance, partnership development, funding, and technical assistance and training on best practices.1

#### **Working with Partners to Achieve Goals**

The purpose of a *Networked Partnership* is to achieve a common goal. The particular goal can vary as much as the partners themselves. Some partnerships work to carry out evidence-based strategies like smoke-free workplaces, while others focus on building program capacity through training and technical assistance.

To help achieve program goals, diverse partners and community members can take on responsibilities that draw on their strengths and match project needs.73 For example, those with strong ties to the community can serve as local experts and give insight into community priorities during planning.74,75 Partners may also be able to donate needed skills free of charge, such as communications expertise or grant writing.<sup>75</sup> Others may be able to bring attention to an issue by lending their name or organizing public events to support the program's efforts.<sup>75</sup>

Recognizing how partners' contributions support tobacco control efforts and documenting progress toward goals can help keep partners engaged.66 Routinely checking in with partners is important to address concerns and expand the ways they contribute to the program. See an example of Networked Partnerships from New York City on page 20.

#### **Evaluating Partnerships**

Formal reports of successful Networked Partnerships are uncommon.<sup>76</sup> In many evaluations of public health programs, little attention is paid to the qualities of successful partnerships and the challenges that partners face.<sup>77</sup> Evaluating partnerships for strengths, outcomes, and areas for improvement is just as important as evaluating tobacco control strategies. Sharing the purposes and benefits of evaluating partnerships with partners can help build buy-in and ensure the findings are used.<sup>35</sup> Partnership evaluation can help programs by:73,78

- Identifying partnership strengths and areas for improvement
- Determining if partnership goals have been met
- Increasing public awareness of the partnership
- Helping the partnership be accountable to stakeholders
- Helping achieve tobacco control goals

Information about partnerships are often collected through short surveys. The partnership may also decide to gather more in-depth information through interviews with partners.<sup>73</sup> The CDC's National Heart Disease & Stroke Prevention Program resource, Fundamentals of Evaluating Partnerships, includes sample partnership evaluation questions and assessment tools.73

The California Healthy Cities and Communities program evaluates partnerships as part of its program to help communities carry out health initiatives.<sup>79</sup> Evaluators assessed how well partnerships secured resources, expanded programs, and influenced organizational policies.<sup>79</sup> The evaluators interviewed coalition and community leaders, held focus groups with coalition members, and reviewed documents.80 The results suggested that multi-sector partnerships can strengthen the infrastructure of communities to promote health.81



#### A CLOSER LOOK: NYC Smoke-Free Develops Networked Partnerships

NYC Smoke-Free, (formerly the NYC Coalition for a Smoke-Free City), a program of Public Health Solutions, works to protect the health of New Yorkers through tobacco control policy and education. 82 They have locations in four boroughs across New York City (the Bronx, Brooklyn, Manhattan, and Queens) and support their efforts through *Networked Partnerships* with over 130 community partners. 82 NYC Smoke-Free focuses on community engagement among populations



experiencing tobacco-related disparities to build support for initiatives to:83

- Reduce access to tobacco products and limit tobacco industry marketing to youth
- Expand smoke-free environments through voluntary adoption of smoke-free housing and outdoor air policies
- Reduce pro-tobacco imagery in youth-rated movies and on the Internet

Developing strong *Networked Partnerships* has been critical to NYC Smoke-Free's success in reducing tobacco use. To address the increasing demand for smoke-free housing, NYC Smoke-Free works with tenants, landlords, and property owners to create thousands of smoke-free housing units. NYC Smoke-Free shares resources, makes referrals to partner organizations, and offers technical assistance. They also meet regularly with community boards to educate and inform communities on the negative health effects of tobacco use and the benefits of smoke-free housing. As a result, community boards have passed resolutions encouraging smoke-free housing and smoking disclosure policies in multi-unit housing.

To encourage connections among partners, NYC Smoke-Free has hosted smoke-free housing summits where partners interact with each other and share information. Partners discussed strategies to increase smoke-free housing in their own communities, such as involving tenants, partnering with health initiatives, and encouraging smoke-free new construction. To keep partners connected throughout the year, NYC Smoke-Free hosts meetings for all partners and communicates updates through e-newsletters, blog posts, Twitter, and Facebook.

Innovative partnerships have also helped NYC Smoke-Free tackle its toughest challenges. Despite an overall drop in smoking prevalence in New York City, smoking has remained high among certain populations, including the Asian American and LGBT communities. To reduce these disparities, NYC Smoke-Free partnered with influential community organizations. For example, NYC Smoke-Free worked with the Chinese-American Planning Council to design a culturally relevant ad for Chinese language newspapers to help parents understand the dangers of secondhand smoke exposure at home. The control of th

NYC Smoke-Free's strategic use of *Networked Partnerships* to share ideas and resources, implement programs, and increase public awareness of smoke-free strategies has helped New York City lower smoking prevalence, safeguard youth from tobacco industry marketing, and protect New Yorkers from the harmful effects of secondhand smoke exposure where they live, work, and play. For more information on NYC Smoke-Free, visit *www.NYCSmokeFree.org*.



#### **Managed Resources**

Managed Resources are the funding and staff resources used to implement a program. It is essential that programs have enough funding and skilled staff to oversee programs and conduct technical assistance and training.<sup>1</sup> The process for managing these resources is often referred to as the program's operations strategy; it serves as a guide for how a program's resources will be used to achieve intended outcomes.<sup>89</sup> This strategy is developed with the support of leadership and plans for the resources needed to not only meet funding requirements, but also achieve program goals and vision.<sup>2</sup>

Securing multiple funding sources and staff with diverse skills can help programs use effective tobacco control strategies, even as budgets and staff levels change. Diversifying and managing funding is important so that the loss of a single funding source will not have a large impact on the program's work.<sup>2</sup> Programs that focus on funding sources that fit best with their goals, instead of pursuing every funding opportunity, can build more stable revenue sources and engage new partners and funders.<sup>2</sup>

Successful programs also view staff as their most important asset. Staff with diverse technical, programmatic, and administrative skills are crucial to achieve program goals. Their work is supported by local programs and grantees who are skilled in carrying out tobacco control strategies. Developing staff skills encourages staff ownership of the program.

## The Importance of Managed Resources in Program Infrastructure

Developing strong *Managed Resources* supports the other components of infrastructure. Continuously training staff, partners, and local programs helps develop skilled *Multilevel Leadership* and *Networked Partnerships*. These leaders and partners increase the capacity of programs by contributing much-needed resources and knowledge.

Managed Resources are also an important part of the Responsive Planning process. Planners use information about staff skills and funding to develop plans. Responsive Plans in turn help staff decide how to use resources.

Adequate resources and skilled staff are also important to collect and analyze *Engaged Data*. Data can then be used to allocate resources and justify continued staff and financial support.

#### **Strengthening Managed Resources**

Strong Managed Resources begin with a firm understanding of the program's environment. It is important that program staff understand the state and regional funding climate and the health department's capacity to support tobacco control efforts. Knowing what funding and staffing strategies have been tried in the past can also help make wise Managed Resources decisions. This knowledge is most useful when it is shared among program staff, so that it is not lost if someone leaves. Using this information, staff can work to develop and strengthen Managed Resources by focusing on these important goals:

- Ensuring funding stability
- Directing resources to strategies with the greatest impact
- Sharing positions and resources
- Communicating program successes
- Developing staff competencies
- Training staff and partners

#### **Ensuring Funding Stability**

Creating an adequate and consistent financial base for the program is important for *Managed Resources*. Stable funding strongly influences a program's sustainability, or the ability the maintain the program and its achievements over time. Because the availability of state, federal, and foundation funding changes from year to year, it is important for program managers and supporters to be aware of funding threats and adapt to changes. Programs that have maintained stable funding during difficult times have shared the following characteristics:91

- Experienced leadership
- Understanding of the internal processes to make budget decisions
- Strong ties across departments and levels of the organization



- Coordinated efforts
- Strategic use of Engaged Data
- Effective messages
- Active communication about program successes
- Visible and influential champions

Careful planning and strong financial management can lessen the effect of funding losses. Working with leadership to develop a funding plan, diversify funding sources, and train staff in financial management skills like grant writing are important steps to sustain the program when one funding source. <sup>92</sup> See below for information on *Best Practices* 2014 funding recommendations.

Programs with a single funding source are more vulnerable to funding cuts.<sup>2,3,90</sup> Strategically adding funding sources that fit with program goals can build more stable revenues for the program and engage new partners and funders.<sup>92,93</sup> Responding to funding opportunities takes time and resources, so it is important that program staff carefully consider which funding sources to pursue, instead of pursuing every opportunity.<sup>2</sup>

It is also important that program staff not wait until the last year of funding to think about where new funding will come from. Once a program is past the start-up phase for a new funding award, staff can develop a plan for securing ongoing support. Learn more about developing a sustainability plan on *page 10*. Keeping an updated list of current and potential funders and considering non-traditional funding sources can

#### A CLOSER LOOK: Understanding Best Practices Funding Recommendations<sup>1</sup>

Best Practices 2014 recommends that states make annual investments to fund and sustain comprehensive tobacco control programs. A reasonable target is between \$7.41 and \$10.53 for each member of the state's population, depending on the state's demographics, smoking prevalence, and existing health infrastructure. These levels of investment are lower than past recommendations because of new opportunities created by the Affordable Care Act and other factors, including new scientific evidence, state experiences, and the changing tobacco control landscape.

#### What Do States Fund?

The CDC recommends that states create, fund, and sustain tobacco control programs that include five main elements: state and community interventions, mass-reach health communication interventions, cessation interventions, surveillance and evaluation, and infrastructure, administration, and management. *Best Practices 2014* includes state-by-state recommendations for funding each of these elements.

#### **Who Do States Fund?**

To support local infrastructure and implement programs, states often fund local health departments, boards of health, or health-related nonprofit organizations representing counties or metropolitan areas. Funds can also be awarded to tribal health departments or tribal-serving organizations and other community organizations that serve specific populations. *Best Practices 2014* includes minimum and recommended funding levels which reflect the annual investment that each state can make to fully fund and sustain a comprehensive tobacco control program. The minimum funding level represents the lowest annual investment to implement a comprehensive tobacco control program. The recommended funding level represents the annual level of investment to ensure a fully funded and sustained comprehensive tobacco control program, with enough resources to effectively reduce tobacco use.



be useful strategies.<sup>92</sup> Developing a timeline and deciding who will manage the funding plan encourages ownership of the plan by making it the responsibility of both program leadership and staff.<sup>92</sup>

## Directing Resources to Strategies with the Greatest Impact

To lessen the effect of funding cuts on program goals, staff can direct limited resources to strategies with the widest reach and strongest evidence of effectiveness. For example, tobacco control policies that focus on population-level changes have the potential to reach more people, shifting social norms about tobacco use and reducing initiation, tobacco use, and secondhand smoke exposure. 94,95 A flexible operations strategy allows the program to redirect resources toward these strategies.

#### **Sharing Positions and Resources**

Creative funding and staff arrangements serve many uses in public health. Programs with common goals may want to share a specialized staff person, such as an epidemiologist or policy expert. Programs may also use these arrangements to sustain activities when funding levels change, though it is important not to wait to share resources until budgets are threatened. This could mean sharing *Managed Resources* across projects or departments, such as grant writing, communications materials, and administrative support. <sup>96</sup> Redefining positions and sharing resources often makes the difference for programs that are able to sustain a high level of services after losing funding. <sup>97</sup>

#### **Communicating Program Successes**

Communicating about the importance and successes of a program can be one effective strategy to strengthen *Managed Resources*. Gathering data about activities and strategically sharing the results are powerful ways to highlight the achievements of a program (see the *Engaged Data* section on *page 26* for more details). One way to communicate accomplishments is by writing a success story. Success stories describe the program's progress, achievements, and lessons learned and can take many formats. Learn more about developing success stories on *page 30*.

#### **Developing Staff Competencies**

Having the right people with the right skills is critical to effectively carry out tobacco control programs.<sup>1</sup> Programs can focus on developing staff competencies (*i.e.*, skills that people need to do a job well) to build staff capacity in key areas.<sup>99</sup> Developing staff competencies helps avoid knowledge gaps and creates a workforce that is skilled enough to adapt to changing program environments. Competencies help managers set realistic expectations for staff, identify areas for improvement, and recognize successes. Reviewing competencies can also help during performance evaluations and hiring.<sup>100,101</sup> Program managers can assess staff competencies to justify requests for more resources and develop program plans.<sup>100</sup>

The Council on Linkages Between Academia and Public Health Practice developed competencies for public health programs to assess staff knowledge, skills, and training needs. 99 The competencies are organized into eight important skill areas, called domains. **Table 2** on *page 25* describes entry-level staff competencies in each domain. Competencies for program managers and leadership are also available at the web page, *Core Competencies Tools*. 101 There, program leaders can review all the competencies, along with self-assessment tools, sample job descriptions, and guidance on incorporating the competencies into staff training.

#### **Training Staff and Partners**

Hiring and keeping skilled staff is a priority for public health programs. State and local programs can face recruitment and retention problems that are made worse by hiring requirements, hiring freezes, and budget crises. <sup>102</sup> Predetermined budgets can interfere with career ladders and competitive salary structures that recognize skills and motivate staff performance. <sup>102,103</sup> These problems can lead to inadequate staffing levels and staff who are not prepared for their jobs, which can weaken all components of program infrastructure and keep programs from achieving goals.

Continuous training processes help programs overcome these challenges by ensuring that staff have the right skills for tobacco control efforts. Continuous training is a four-step process: orientation, onboarding, training,



and professional development.104 Orientation helps new staff understand the basic structure and philosophy of the organization, see what their daily routine will be like, and learn about who the program serves.104 Onboarding can be a 6 to 12 month process of learning about tobacco control, understanding how the program works, and adapting to the program's culture. Training helps staff build the skills and knowledge needed for their position and typically covers:104

- The skills and information needed to do the job, such as knowledge of tobacco control strategies and funder reporting requirements
- The processes and tools used by the program;
- New developments, policies, and regulations in tobacco control
- Other skills that staff need to do their jobs, such as interpersonal skills or cultural sensitivity

Professional development is an ongoing process for all staff that helps them build new skills above and beyond past training. Opportunities for staff might include participating in informal interest groups with other staff on specific topics, taking university courses, attending conferences or workshops, or completing topic-based institutes. 104

It is helpful to develop a systematic process to carry out each phase of training that includes checklists and tools that are followed with each staff person. This ensures that training will actually take place amid the many other responsibilities of busy program staff.

Staff join programs with different backgrounds and skills. 104 Training can be tailored to the needs of each staff person by first assessing what skills the person already has and what he needs to develop. Assessment tools like the Public Health Foundation resource, *Competency Assessments for Public Health* 



**Professionals**, can help assess staff skills. <sup>105</sup> CDC resources can also help meet training needs. The **State and Community Resources** section of the CDC Office and Smoking and Health's website includes resources for program development, surveillance and evaluation, and **Best Practices 2014** guidance. <sup>106</sup> The **CDC Learning Connection** portal includes links to tobacco control resources and **CDC TRAIN**, an online learning system that offers courses on topics like strategic planning and financial management. <sup>107,108</sup> Most CDC Train courses are available free of charge.

Programs can also use individual development plans to ensure that ongoing training builds on existing staff skills. The National Association and County & City Health Officials resource, *Your Individual Development Plan*, is one template that can be used to create staff development plans. 109

Skilled local grantees and partners help achieve program goals and sustain impacts.¹ Program staff can offer training and technical assistance to partners by assessing the needs of local programs and building these skills first. Programs can offer foundational trainings and partner with expert consultants when more specialized technical assistance is needed. It is also important for grantees to set training goals and required competencies for their own staff.



#### **Table 2. Tobacco Control Domains and Competencies**

Domain	Competency
Communication  Program staff communicate clearly and effectively with partners and the public to build support for tobacco prevention and control.	<ul> <li>Communicate clearly and respectfully with diverse groups.</li> <li>Use multiple strategies to communicate with professionals and the public (<i>e.g.</i>, reports, presentations, e-mail, and letters).</li> <li>Develop effective messages to speak with funding organizations.</li> </ul>
Community Engagement Program staff work closely with community partners and the public to improve health.	<ul> <li>Partner with community members and organizations to reduce tobacco use (<i>e.g.</i>, share data and connect people to resources).</li> <li>Inform the public about policies, programs, and resources that improve community health.</li> </ul>
Cultural Competency Program staff gather input from diverse stakeholders and consider the needs of specific populations when developing, implementing, and evaluating programs.	<ul> <li>Include diverse perspectives in the development, implementation, and evaluation of policies and programs.</li> <li>Describe the effects of policies and programs on different populations in a community.</li> </ul>
Data Analysis  Program staff gather, analyze, interpret, and share data to develop, implement, and evaluate evidence-based strategies.	<ul> <li>Use quantitative and qualitative data to assess the health of a community.</li> <li>Apply ethical principles in collecting, analyzing, using, and sharing data.</li> <li>Understand how community assessments use information about tobacco use.</li> </ul>
Financial Planning and Management Program staff develop the administrative and financial skills necessary to carry out and sustain activities.	<ul> <li>Help develop program budgets.</li> <li>Gather information for funding proposals and service contracts.</li> <li>Motivate colleagues to achieve program goals (<i>e.g.</i>, work in teams, encourage others to share ideas).</li> </ul>
Leadership and Systems Thinking Program staff contribute to a shared vision for the program and develop their own skills.	<ul> <li>Understand how tobacco control is part of a larger inter-related system of organizations that influence health at local, national, and global levels.</li> <li>Recognize professional development needs (<i>e.g.</i>, mentoring, training, peer advising) and take part in opportunities.</li> </ul>
Policy Development and Program Planning Program staff help develop the program's goals and strategies.	<ul> <li>Help develop and implement program goals, objectives, and strategic plans.</li> <li>Gather information and data to develop strategies.</li> </ul>
Tobacco Control Evidence  Program staff stay up to date on scientific evidence, use evidence to improve programs, and share findings from their work.	<ul> <li>Learn about and apply scientific evidence.</li> <li>Contribute to the evidence base (<i>e.g.</i>, write articles).</li> <li>Recognize limitations of evidence (<i>e.g.</i>, validity, reliability, sample size, bias, generalizability).</li> </ul>

 $Source: Adapted \ from \ The \ Council \ on \ Linkages \ Between \ Academia \ and \ Public \ Health \ Practice^{99}$ 



#### **Engaged Data**

Engaged Data is data that is used by staff, partners, decision makers, and local programs to act.¹ Tobacco control programs may be required to collect and report data to funders, decision makers, or the public. These efforts take staff time and resources. Programs can get the best return on this investment by also using data to plan and improve their efforts. Programs can use surveillance data to monitor attitudes, behaviors, and health outcomes over time and guide program direction.¹,¹¹¹⁰ Evaluation data about program activities and results can help understand how the program works, improve the program, and plan future activities.¹ Sharing data with partners and decision makers can increase program visibility, transparency, and credibility.

## The Importance of Engaged Data in Program Infrastructure

Engaged Data provides critical information about the program to support the other four infrastructure components. For example, programs use data during Responsive Planning to assess program strengths and weaknesses, track progress toward goals, and identify areas for improvement.<sup>8,111</sup> It is very difficult for programs to respond to problems, gaps in service, or changes in the environment without timely, correct data.

Multilevel Leadership also uses data to drive program success. Leaders share data with the public and decision makers to make the case for continued program support of the program. <sup>111</sup> Internally, leaders use data to make decisions about how to manage program resources. Leaders also inspire staff commitment and can use data to show staff that their work makes a difference. <sup>56</sup>

Engaged Data is also an important tool for creating Networked Partnerships. Involving partners in selecting and reviewing data makes sure their questions about the program are answered and increases their commitment to the program. Sharing data with the public can encourage people to get involved in tobacco control efforts in their community.<sup>20</sup>

Sound decisions about *Managed Resources* are grounded in data. Program staff review data to allocate resources to new strategies and decide if activities will be revised or eliminated.

#### **Using Engaged Data**

Program staff can use data to track progress toward goals, learn from mistakes, make changes, and create effective programs.<sup>111</sup> Program staff with less experience collecting and analyzing data may also want to partner with an outside expert, such as a university or evaluation firm. Learn more about developing staff data skills on *page 28*.

Surveillance and evaluation are two reasons programs often collect data, but any data gathered by the program can become *Engaged Data* when it is used to promote action.<sup>2</sup> Data can come from sources such as the Behavioral Risk Factor Surveillance System (BRFSS), local surveys, or internal program records. Data can also be carefully collected if none exists. More guidance on collecting data is available on the CDC Office on Smoking and Health's web page, *Surveillance and Evaluation*.<sup>112</sup>

#### **Six Steps of Engaged Data**

Programs can follow these six steps to effectively use *Engaged Data*:<sup>8,35</sup>

- Step 1: Engage stakeholders.
- Step 2: Describe the program.
- Step 3: Choose questions to answer.
- Step 4: Gather credible data.
- Step 5: Develop conclusions.
- Step 6: Share results and ensure use.

Stakeholders can be involved in each step. They can help select key questions, test data collection tools, collect and analyze data, and decide on recommendations.<sup>35</sup> Keeping stakeholders engaged increases their ownership of evaluation results.<sup>35</sup>

Although the process only has six steps, *Engaged Data* is an ongoing process that is continuously used by programs. When staff and stakeholders reach the last step, they can use the results to inform the next *Engaged Data* process. More guidance on completing the six steps of *Engaged Data* is also available in the CDC workbook, *Developing an Effective Evaluation Plan*. The workbook describes each step and includes worksheets for completing the steps to develop the program's evaluation plan.



#### Step 1: Engage Stakeholders

Involving stakeholders in using data increases the chances that recommendations will be accepted and put into action. Stakeholders who help review data are more likely to share results with others, support recommendations, and act on findings.<sup>111</sup> Without stakeholder support, data might be criticized, resisted, or ignored.<sup>111</sup>

Stakeholders involved in using data might include people served by the program (*e.g.*, community members or taxpayers), people involved in program operations (*e.g.*, program staff or partners), or people who make decisions about the program (*e.g.*, funders and elected officials).<sup>111</sup> The first list of stakeholders created by program staff may be long. Programs can focus on including stakeholders who:

- Are responsible for day-to-day program activities<sup>111</sup>
- Are involved in Responsive Planning
- Can authorize changes to the program recommended by the *Engaged Data* process<sup>111</sup>
- Will fund or authorize the continuation or expansion of the program<sup>111</sup>
- Can increase the credibility of the results111

Stakeholders are more likely to support recommendations if they are involved from the beginning. The Incorporating input from diverse stakeholders early on also helps ensure that data answers stakeholders' most important questions and that evaluation results are used. Program staff can also share the list of stakeholders and how they were involved to increase buy-in from people who did not participate. Knowing that someone they find credible was involved encourages others to the use the results.

#### Step 2: Describe the Program

It is important that staff and stakeholders agree on how to achieve program goals before they use data to make decisions about the program.<sup>35</sup> Knowing what the program does (and does not do) helps stakeholders develop realistic expectations for what questions can and cannot be answered by the data.<sup>35</sup> When stakeholders know what to expect, they can plan for how they will use the results.

Working with stakeholders to develop the program description and the logic model creates a shared understanding of the program. The program description explains the need for the program, the program's activities, its capacity to improve public health, and the program's environment. The logic model is a diagram showing all parts of the program and how they relate to intended outcomes. Learn more about how to develop logic models in the CDC workbook, *Introduction to Program Evaluation for Public Health Programs: A Self-Study Guide*. The logic model and program description may have already been developed for strategic planning. If the program already has these documents, staff can review them with stakeholders before collecting data.

#### Step 3: Choose Questions to Answer

Programs have limited resources to collect and analyze data. They should focus on the most important questions about the program, rather than trying to answer every question that stakeholders may ask. This focused approach leads to results that can be used to make decisions about the program. Program staff can ask, "What information will be used by the program and stakeholders (including funders) to improve the program and make decisions?" <sup>35</sup>

#### **Ouestions to Ask Stakeholders**

To assess their interests, programs can ask each stakeholder:<sup>111</sup>

- Who do you represent and what about the program is important to you?
- What would you like the program to achieve?
- How much progress do you expect the program to have made at this time?
- What do you think are the critical questions at this time?
- How will you use the results?
- What resources (*e.g.*, time, funds, or knowledge) could you contribute?



Evaluations typically include two kinds of questions: process questions that examine how the program is carried out and outcome questions that examine what has happened because of the program. Decisions about what questions to include should be guided by how the results will be used.

Project activities and resources change from year to year. Staff and stakeholders may want to add questions for new activities or adjust questions for strategies that have been delayed, scaled down, or ended.<sup>35</sup> Updating questions helps prevent programs from making recommendations that do not reflect current strategies.

#### Step 4: Gather Credible Data

It is important that staff and stakeholders view the data gathered as believable, trustworthy, and relevant to their questions about the program. If stakeholders do not trust the data source or data collection method, they may reject it when making changes to the program, especially if the results are negative. To collect data that stakeholders can trust and rely on, program staff can:

 Ask stakeholders to help select methods, data sources, and key outcome indicators<sup>35</sup>

- Check methods and sources to make sure relevant data is collected for each question<sup>35</sup>
- Use multiple data sources and methods113
- Make sure data is collected on tobacco use and exposure among specific population groups<sup>1</sup>
- Consult with tobacco control experts and review CDC evaluation resources

#### **Step 5: Develop Conclusions**

An important part of *Engaged Data* is taking the time to figure out what the data means and translate it into useful information.<sup>35,113</sup> Programs with tight budgets and short deadlines may be tempted to skip this step, but it is important to devote adequate time to data analysis and interpretation.

Stakeholders can help review the data to develop useful conclusions. They may have new insights into what the data mean, especially if they help implement the program.<sup>35</sup> Stakeholders may also be more willing to accept and act on recommendations if they helped reach the conclusions.<sup>35</sup> Staff can meet with stakeholders to discuss findings and present options instead of predetermined conclusions.<sup>113</sup>

#### A CLOSER LOOK: Developing Engaged Data Skills

For inexperienced staff and partners, collecting and analyzing data may seem overwhelming. Tobacco control staff use specialized skills to turn data into action. Offering trainings on the following topics can help develop *Engaged Data* skills:<sup>114</sup>

- Creating sound evaluation plans
- Developing and using data collection instruments
- Training data collection teams
- Using culturally competent methods
- Analyzing and interpreting data
- · Reporting evaluation results

Programs can use the evaluation workbooks on the CDC's *Surveillance and Evaluation* web page to develop *Engaged Data* skills. Webinars, newsletters, and a regional peer-to-peer network are also available. Technical assistance such as site visits, webinars, and "how-to" guides can also ensure that local program staff also have the skills to use data. Technical assistance is most effective when it is tailored to the needs and budgets of local programs and partners.



Stakeholders may reach different or even conflicting conclusions when reviewing the data.<sup>111</sup> Program staff can use the following questions to guide discussion and reach consensus:<sup>111</sup>

- Why was the data gathered? Do the results answer all the questions?
- Are the results similar to expected results?
- Do the results address the priorities of the program and stakeholders?
- How do the results compare with those of similar programs?
- How does the social and political environment of the program affect the results?
- Do the results support tobacco control goals?

#### Step 6: Share Results and Ensure Use

Evaluation recommendations are most useful when they are shared with the people who make decisions about the program. Programs can plan for how results and lessons learned will be communicated with others. This information can be included in the communications plan developed as part of *Responsive Planning*.

To decide what information to share, staff can think about how stakeholders plan to use the results. For example, will stakeholders use the results to build support for the program or to make changes to program activities? Stakeholders may also prefer different levels of detail. Effective evaluation reports include:<sup>115</sup>

- An executive summary
- A list of stakeholders and how they were engaged
- A description of the program
- A description of the focus of the evaluation and its limitations
- The criteria used to draw conclusions
- Recommendations for action
- For each recommendation, a description of the pros, cons, and resources
- Technical information in appendices

Decision makers may not have time to read full reports and may prefer web-based or visual formats. Local grantees may want the detail of a full report. Some stakeholders may also prefer more frequent updates than others. Interim reports can be especially useful when programs are new or work in rapidly changing environments. Learn more about developing evaluation reports in the CDC workbook, *Developing an Effective Evaluation Report*. <sup>115</sup> Success stories can also be used along with evaluation reports to share data in a compelling and accessible way. Learn more about developing success stories on *page 30*.

Audiences access information in different ways. Online reports or presentations may not be appropriate for stakeholders with limited Internet access. Some stakeholders may have limited English-speaking abilities or lower literacy levels. Others may have little knowledge of tobacco control. It is best to avoid technical terms and jargon in all communications.

#### 

- Discuss with stakeholders how they will use positive and negative results.
- Revisit intended uses of the data when preparing recommendations.
- Avoid jargon.
- Tailor report content, format, and style for each audience.
- Communicate findings in several ways, such as reports, presentations, success stories, or social media posts.
- Create interim reports for key audiences.
- Use results during annual and longterm *Responsive Planning*.
- Think about how to reduce the chance that information will be misinterpreted.
- Schedule follow-up meetings to discuss results.
- Identify training and technical assistance needed to act on recommendations.



Even well-thought-out communications plans may not be enough to get programs, partners, and decision makers to act on recommendations. Programs can increase the likelihood that results are used by following up with stakeholders to help them carry out recommendations.<sup>3,111</sup> Program staff can review results during internal staff meetings, hold regular meetings


with stakeholders to brainstorm ways to put results into action, and track efforts of staff and stakeholders to make changes.<sup>35</sup> These efforts take time and commitment, but are important to remind stakeholders what was learned, prevent misuse of results, and keep recommendations from being forgotten or ignored during complex or political decisions.<sup>111</sup>

#### A CLOSER LOOK: Using the Success Story

An effective, flexible way to frame results is to use a "success story." Success stories can help explain program data in a compelling, easily understandable format. An "upstream" success story follows a project in its early stages. A "midstream" success story follows a program that is up and running and shows progress. A "downstream" success story shows program impact. Highlighting a success story can educate decision makers, celebrate achievements, and show progress toward long-term goals. A success story can take several forms. The story's purpose and the intended audience will help programs decide which format to use: 116,98

- An "elevator story," an attention-grabbing short story that describes the program and can be easily recited
- A "paragraph spotlight," a paragraph explaining the program that can be used in newspapers and other media
- A "one-pager," a polished document with pictures and contact information that can be easily handed to decision makers or funders
- A "two-page success story," a detailed story that presents a more complete picture of a program and can be used for best practice submissions or to highlight a specific program
- A "full brief," a more formal combination of the above formats, as well as data visualizations that showcase program achievements
- A "published article," an article that synthesizes the program's work and experiences, used when the public recognizes the public health issue and supports the program's efforts

Effective success stories are recent, relatable, realistic, jargon-free, tailored to the audience, and tied to other issues important to the community (*e.g.*, child health or public safety). The workbook, *Impact and Value: Telling Your Program's Story*,<sup>116</sup> and the web page, *Tips for Writing an Effective Success Story*,<sup>117</sup> can help programs create success stories. The website, *NCCDPHP Success Stories*, includes step-by-step instructions for developing content and designing success story layouts.<sup>118</sup>





## How Can Tobacco Control Programs Support Program Infrastructure?

Program staff can take the following actions to support the development of a strong program infrastructure:

#### **Responsive Plans and Planning**

- Encourage diverse staff, partners, community members, and grantees to take part in the planning process.
- Think about what data will be needed to develop plans and gather information before starting planning.
- Regularly assess implementation of plans and revise activities as needed.

#### **Multilevel Leadership**

- Identify organizations or people in the community that could become leaders and make sure they understand the value of tobacco prevention and cessation.
- Look for staff that can be developed into future leaders.

#### **Networked Partnerships**

- Continue to develop and strengthen internal partnerships with public health directors or other agency administrators.
- Create opportunities to connect people inside and outside the program (e.g., networking events and partner meetings) to strengthen the entire network of tobacco control champions.

#### **Managed Resources**

- Develop a plan to secure resources for the program, including identifying champions, alternative funding sources, and opportunities to share resources and staff with other programs.
- Establish competencies for staff to guide the development of staff skills and knowledge.
- Assess the technical assistance needs of local grantees and partners and offer trainings on these topics.

#### **Engaged Data**

- Tailor how results are shared, choosing information, format, and language that is relevant to the audience.
- Meet with stakeholders to discuss how results can be put into action and follow-up with technical assistance to make changes.



## **Oregon Case Study**

Oregon maintains basic infrastructure during complete budget cut and uses Engaged Data to build support to restore funding

#### Oregon's efforts result in sharp decreases in statewide tobacco use

In the late 1990s, Oregon's tobacco control program was among the most successful in the country. In 1996, voters approved a 30¢ increase in the cigarette tax and set aside 10% of the revenue to fund tobacco prevention and education, leading to the creation of the Oregon State Tobacco Prevention and Education Program (TPEP). Two years later, TPEP's efforts were paying off; smoking prevalence in Oregon had declined by 11%. The state started funding tobacco cessation coverage for Medicaid recipients in 1998, passed the first private employer smoke-free workplace law in 2001, and raised the cigarette tax by another 60¢ in 2002. Smokers in Oregon started to cut back on their use, and smoking prevalence decreased by 40% from 1996 to 2003.

#### Program infrastructure devastated by loss of funding

In response to a state budget crisis in March 2003, the Oregon state legislature completely defunded TPEP. Just as the program had become recognized as a model tobacco control program, it was shut down. Many programs, including the Quit Line, were dismantled. The state's paid media campaign ended as billboards and other counteradvertising were removed.<sup>121</sup> Defunding also nearly dissolved TPEP's infrastructure that had sustained efforts across the state. Though a fraction of its funding was replaced in 2004, the damage to TPEP's infrastructure had been done. TPEP's Networked Partnerships and Managed Resources were most affected.121 TPEP was forced to end contracts with all 34 local health departments, representing 36 counties. Staff members who had been working for TPEP were forced to find new jobs. Partnerships developed over time and investments in staff training and technical assistance were lost.121



### TPEP uses Engaged Data and Multilevel Leadership to build support to reinstate funding

Following the 2003 funding cut, TPEP was forced to operate with less than 40% of its former budget, limited annual funding from the CDC, and basic program infrastructure. TPEP made the strategic decision to focus on continuing surveillance and evaluation. Using *Engaged Data* gathered from these efforts, Oregon was able to show the legislature and public that the loss of funds was having a profound effect on cigarette sales rates (see **Figure 4** on *page 33*). Because TPEP's efforts were scaled back, the decline in cigarette pack sales had slowed and eventually began to rise in 2005. 121

Multilevel Leadership helped gain the support necessary to reinstate TPEP's funding. Staff from the Oregon Department of Human Services educated decision makers and the public on the need for comprehensive tobacco control programs. In 2007, they presented

We learned you can weather even big swings in your budget if you have that basic framework to build on. ??

- Karen Girard



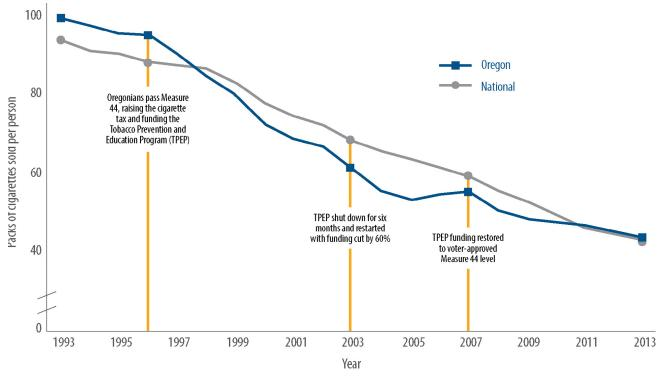


Figure 4. Oregon Cigarette Sales Trends and Funding of TPEP

Source: Oregon Health Authority<sup>122</sup>

budget recommendations to the legislature, predicting that cigarette sales and tobacco use would continue to increase if TPEP kept operating without enough funding. <sup>121</sup> By this time, Oregon's fiscal situation had improved, and former Governor Ted Kulongoski responded to the recommendations, pledging his support for TPEP and tobacco prevention. <sup>121</sup> In 2007, the legislature and Governor supported fully restoring funding to 1990s levels, and Oregon again began making progress in reducing tobacco use and secondhand smoke exposure.

The legislature also passed the Indoor Clean Air Act in 2007. The law went into effect in 2009 and protects most Oregonians from secondhand smoke exposure at work and prohibits smoking within 10 feet of public buildings. <sup>121</sup> Tobacco product sales started to decrease again, and as of 2015 adult cigarette smoking prevalence was below the national average. <sup>122,123</sup> Karen Girard, Health Promotion & Chronic Disease Prevention Section Manager, credited the program

refunding to *Engaged Data*, saying, "Data gathering is an ongoing need to help plan and then evaluate. It is very important to have the evidence to back up the work that is being done."

#### Managed Resources support program sustainability

TPEP is now well-integrated into Oregon's Public Health Division. Staff and resources are shared across all chronic disease programs, so that if the money goes away again in the future, the infrastructure will not. Girard explained, "Unstable funding is devastating to a program. After some of the funding was reinstated, we spent the next two years rebuilding the infrastructure that had been torn down from not having funding for just a few months. We learned you can weather even big swings in your budget if you have that basic framework to build on."



# Minnesota Case Study

#### Minnesota focuses on strengthening tobacco control program infrastructure as funding fluctuates

# Statewide Health Improvement Program (SHIP) sees fluctuating levels of support

Created in 2009, Minnesota's SHIP works to reduce obesity and tobacco use by offering grants and technical assistance to local public health departments and tribes throughout the state. <sup>124</sup> While Minnesota's legislature first funded SHIP at \$47 million, a state budget deficit in 2011 led to a 70% funding cut. As a result, some grantees lost all funding and many were forced to lay off their entire SHIP staff. <sup>124</sup>



Chris Tholkes

# Networked Partnerships help sustain program infrastructure after defunding

After losing funding, SHIP turned to its *Networked Partnerships* to make the case for reinstating funding. Health advocates brought together business leaders, decision makers, and community groups to town hall meetings across Minnesota to show support for SHIP. As Chris Tholkes, former manager of Minnesota's Alcohol and Tobacco Prevention and Control Program (TPCP) explains, "The partnerships that we built through workplace wellness strategies and other strategies with non-traditional partners were unusual suspects. They grabbed people's attention."



TPCP also used a unique partnership-based funding structure to sustain program infrastructure and activities after SHIP funding was cut. Minnesota's tobacco control efforts are funded by three main sources: Blue Cross and Blue Shield of Minnesota (a health insurance provider), ClearWay Minnesota (an independent nonprofit foundation), and the Minnesota Department of Health. Additional yearly CDC funding supports staffing. This diversified funding structure allowed T PCP to respond to a volatile funding environment and manage resources so that they could continue program activities. As a result, the program continued to achieve tobacco control successes, including a tobacco tax increase and progress on innovative point-of-sale policies.

### Responsive Plans and Planning help SHIP regain position as a tobacco control leader

In 2012, Tholkes worked with CDC's Office on Smoking and Health to revise the program's strategic plan to better respond to changes in funding. During the planning process, the committee acknowledged that the program had lost its status as the state's primary resource for evidence-based knowledge. To regain the program's position as a tobacco control leader,

#### **CASE STUDIES**



the committee presented at national and regional conferences, developed a communications plan, and emphasized evaluation objectives in the new plan's goals. The new plan also focused on educating state officials on tobacco control initiatives and featured a "menu" of strategies for grantees, <sup>124</sup> including increasing tobacco prices and expanding local point-of-sale work. The plan also included evaluation tools that could be used to assess each of the strategies. Tholkes sees the Minnesota program once again serving as a leader in tobacco control and as a resource for data and education on tobacco-related issues for Minnesota.

#### TPCP adapts Managed Resources to respond to funding instability

After experiencing drastic funding changes over the course of five years, Tholkes and colleagues realized the importance of being proactive instead of reactive to funding changes. In response, the program focused on strengthening *Managed Resources* to help sustain the program when funding fluctuates.

State tobacco funding in Minnesota does not cover administrative costs, including staffing. To protect staff from future budget cuts, the program (with the support of state leadership) revisited the statute that prohibits administrative expenses and began sharing staff with other divisions of the Health Department. Sharing staff allowed TPCP to hire part-time staff to support *Engaged Data* efforts. Staff used data to develop public health messages to support tobacco control strategies. These messages were an important factor in recent program wins, including increasing Minnesota's tobacco tax by \$1.60 in 2013.

#### TPCP strengthens Networked Partnerships

Because of its connection to many other community issues (*e.g.*, chronic disease prevention, environmental concerns, and state revenue), Tholkes sees the program acting as a "hub" within the public health department that can guide the work of *Networked Partnerships* across many departments. In 2013, the Minnesota Health Department received a Quality Improvement Grant. According to Tholkes, "The group that convened identified tobacco as the topic that touches the most

areas in the department, and they wanted that to be the focus of the quality improvement work." The Minnesota TPCP used the grant opportunity to improve how tobacco control works and communicates information with other health department programs.

identified tobacco as the topic that touches the most areas of the department...they wanted that to be the focus of the quality improvement work. "

- Chris Tholkes

## SHIP funding fluctuations encourage Responsive Planning for state tobacco control efforts

In 2013, SHIP funding increased from \$15 million to \$35 million. <sup>124</sup> Communities that were defunded reapplied for SHIP grants, and 38 communities and 10 tribal nations were awarded SHIP funding. <sup>125</sup> The program also began awarding planning grants to ensure that grantees had time to rebuild capacity before implementation. <sup>125</sup> These experiences have also led to *Responsive Planning* for other tobacco control initiatives in the state. ClearWay Minnesota runs the state quitline, but these services will end in 2023. "It seems far into the future, but we're already thinking about who will take on the quitline and what that transition might look like."



# Why Invest in Program Infrastructure?

Fully-functioning program infrastructure is essential to develop and implement successful tobacco prevention and control programs.<sup>1</sup> Program infrastructure is the foundation that supports the organizational capacity to carry out tobacco control strategies and achieve program goals.<sup>1</sup> Investing in a strong program infrastructure also helps sustain programs during times of fluctuating support.<sup>1,2,3</sup> This case for investment provides information that programs can use to educate decision makers and leadership on why program infrastructure should be funded and the important role it plays in a comprehensive tobacco control program.

#### **History and Adoption**

Since 2000, the CDC has encouraged states to improve public health infrastructure by assessing staff skills, information and data systems, and organizational capacity. Healthy People 2020 also included the development of public health infrastructure among its goals. The initiative described infrastructure as key to all other topic areas in Healthy People 2020. It allows for and supports key goals of Healthy People, including the improvement of health, creation of environments that promote good health, and promotion of healthy development and behaviors.

In 2009, building on past work, the CDC conducted a literature review on public health infrastructure and theories from other disciplines such as sociology, organizational development, and economics.<sup>2,3</sup> In 2011, the CDC developed an infrastructure model based on data from 18 state tobacco control programs.<sup>2</sup> Tobacco control programs and partners can use the model's five core components (*i.e.*, *Responsive Plans and Planning*, *Multilevel Leadership*, *Networked Partnerships*, *Managed Resources*, and *Engaged Data*) to measure success and increase the sustainability of programs. This "practical, actionable, and evaluable" model was added to the expanded Infrastructure, Administration, and Management category in *Best Practices 2014*.<sup>1,2</sup>

#### **Scientific Evidence**

Several national public health organizations recommend infrastructure development as key to achieving public health goals. The 2002 Institute of Medicine report, *The Future of the Public's Health in the 21st Century*; the 2007 National Cancer Institute monograph, *Greater Than the Sum: Systems Thinking in Tobacco Control*; and *Healthy People 2020* all include infrastructure development as important objectives. <sup>13,14,126</sup>

Evidence shows that greater investments in tobacco control programs lead to greater declines in tobacco use. <sup>1,127,128</sup> In states that have made larger investments in comprehensive tobacco control programs, smoking prevalence and cigarette sales have decreased faster than national rates. <sup>129</sup> Major cuts to program infrastructure have also had drastic effects. Decreases in staffing and funding have increased cigarette use, youth willingness to try smoking, and youth smoking prevalence. <sup>130,131,132,133</sup> Developing and maintaining fully-functioning infrastructure supports program capacity to reach tobacco control goals. <sup>1,2</sup>

#### CASE FOR INVESTMENT



#### Cost

Tobacco use and secondhand smoke exposure is the leading cause of preventable disease and death in the U.S. <sup>128</sup> Cigarette smoking resulted in approximately \$175.9 billion in direct health care costs in 2013 and approximately \$150.7 billion in annual productivity losses. <sup>128</sup> Comprehensive tobacco control programs reduce both the health and financial burdens of tobacco use. <sup>127</sup> A solid infrastructure is the supporting foundation that gives states the capacity to effectively implement tobacco control programs. <sup>1</sup>

Creating and maintaining a strong program infrastructure is a continuous process. Fully developing each component is important to carry out effective strategies. Developing all components takes resources and time. The cost of building a strong infrastructure depends on the infrastructure the program already has in place and the program's scope of work. *Best Practices 2014* recommends that at least 5% of a state's CDC-recommended budget go toward administration and management of infrastructure activities, even if actual program funding is below this level.<sup>1</sup>

When programs have a complete infrastructure in place, they can take advantage of opportunities and defend against threats to achieving program goals.¹ The core infrastructure components of *Responsive Plans and Planning, Multilevel Leadership, Networked Partnerships, Managed Resources*, and *Engaged Data* interact with each other to create a synergy that builds capacity to implement evidence-based strategies and achieve public health outcomes.²

#### **Sustainability**

Sustainability is not just about funding; it is also about being able to maintain program activities and their benefits over time. 40,41,42 Investing in tobacco control program infrastructure can have a lasting effect on tobacco use and secondhand smoke exposure.

Each of the five core infrastructure components help sustain the effects of tobacco control programs.<sup>2</sup> Responsive Planning helps programs create a longterm plan for success that maps out how the program will maintain or increase funding and sustain its achievements. Developing strong Multilevel Leadership and Networked Partnerships secures resources and creates champions that are critical to achieve goals and keep programs going when funding is cut. Careful attention to Managed Resources can lessen the effect of funding losses and help ensure program sustainability. Programs can also use Engaged Data to justify continued support for programs and to improve their effectiveness. When programs are successful, it helps make the case for continued support of tobacco prevention and control strategies. 134



# **Articles and Books**

Calhoun A, Mainor A, Moreland-Russell S, Maier R, Brossart L, Luke D. Using the Program Sustainability Assessment Tool to assess and plan for sustainability. *Preventing Chronic Disease*. 2014;11:130185.

http://bit.ly/calhoun\_et\_al

Lavinghouze SR, Snyder K, Rieker PP. The Component Model of Infrastructure: a practical approach to understanding public health program infrastructure. *American Journal of Public Health*. 2014;104(8):e14-e24.

Lavinghouze R, Price A, Smith K. The program success story: a valuable tool for program evaluation. *Health Promotion Practice*. 2007;8(4):323-331.

# Manuals, Reports, and Toolkits

Association of State and Territorial Dental Directors Leadership Committee. *ASTDD Competencies for State Oral Health Programs*. Reno, NV: Association of State and Territorial Dental Directors; 2009.

http://bit.ly/astdd competencies

Campaign for Tobacco-Free Kids. *The Impact of Reductions to State Tobacco Control Program Funding*. Washington, DC: Campaign for Tobacco-Free Kids; 2012.

http://bit.ly/ctfk\_funding

Centers for Disease Control and Prevention. Best Practices for Comprehensive Tobacco Control Programs—2014. Atlanta, GA: U.S. Dept. of Health and Human Services, Centers for Disease Control and Prevention, National Center for Chronic Disease Prevention and Health Promotion, Office on Smoking and Health; 2014.

http://bit.ly/bp\_2014

Centers for Disease Control and Prevention. *Best Practices User Guide: Health Equity in Tobacco Prevention and Control.* Atlanta, GA: U.S. Dept. of Health and Human Services, Centers for Disease Control and Prevention, National Center for Chronic Disease Prevention and Health Promotion, Office on Smoking and Health; 2015.

http://bit.ly/cdc\_healthequity

Centers for Disease Control and Prevention. *Evaluation Guide: Writing SMART Objectives*. Atlanta, GA: U.S. Dept. of Health and Human Services, Centers for Disease Control and Prevention, National Center for Chronic Disease Prevention and Health Promotion, Division for Heart Disease and Stroke Prevention; n.d. http://bit.ly/cdc\_smartobjectives

Centers for Disease Control and Prevention. *Developing an Effective Evaluation Plan: Setting the Course for Effective Program Evaluation*. Atlanta, GA: U.S. Dept. of Health and Human Services, Centers for Disease Control and Prevention, National Center for Chronic Disease Prevention and Health Promotion, Office on Smoking and Health; Division of Nutrition, Physical Activity, and Obesity; 2011.

http://bit.ly/cdc evalplan

Centers for Disease Control and Prevention. *Developing an Effective Evaluation Report: Setting the Course for Effective Program Evaluation*. Atlanta, GA: U.S. Dept. of Health and Human Services, Centers for Disease Control and Prevention, National Center for Chronic Disease Prevention and Health Promotion, Office on Smoking and Health; Division of Nutrition, Physical Activity, and Obesity; 2013.

http://bit.ly/cdc\_evalreport

Centers for Disease Control and Prevention. Fundamentals of Evaluating Partnerships: Evaluation Guide. Atlanta, GA: U.S. Dept. of Health and Human Services, Centers for Disease Control and Prevention, Division for Heart Disease and Stroke Prevention; 2008. http://bit.ly/cdc\_evalpartners



Centers for Disease Control and Prevention. *How to Develop a Success Story*. Atlanta, GA: U.S. Dept. of Health and Human Services, Centers for Disease Control and Prevention, National Center for Chronic Disease Prevention and Health Promotion, Division of Adolescent and School Health; 2008.

http://bit.ly/cdc\_success

Centers for Disease Control and Prevention. *Impact and Value: Telling your Program's Story.* Atlanta, GA: U.S. Dept. of Health and Human Services, Centers for Disease Control and Prevention, National Center for Chronic Disease Prevention and Health Promotion, Division of Oral Health; 2007.

http://bit.ly/cdc\_impactvalue

Centers for Disease Control and Prevention. *Introduction to Program Evaluation for Comprehensive Tobacco Control Programs*. Atlanta, GA: U.S. Dept. of Health and Human Services, Centers for Disease Control and Prevention, National Center for Chronic Disease Prevention and Health Promotion, Office on Smoking and Health; 2001.

http://bit.ly/cdc introeval

Centers for Disease Control and Prevention. *Introduction to Program Evaluation for Public Health Programs: A Self-Study Guide.* Atlanta, GA: U.S. Dept. of Health and Human Services, Centers for Disease Control and Prevention, Office of the Director, Office of Strategy and Innovation; 2011.

http://bit.ly/cdc pubhealth

Centers for Disease Control and Prevention. *Preventing Initiation of Tobacco Use: Outcome Indicators for Comprehensive Tobacco Control Programs*–2014.

Atlanta, GA: U.S. Dept. of Health and Human Services, Centers for Disease Control and Prevention, National Center for Chronic Disease Prevention and Health Promotion, Office on Smoking and Health; 2014.

http://bit.ly/cdc\_initiationindicators

Centers for Disease Control and Prevention. *Promoting Quitting Among Adults and Young People: Outcome Indicators for Comprehensive Tobacco Control Programs*–2015. Atlanta, GA: U.S. Dept. of Health and Human Services, Centers for Disease Control and Prevention, National Center for Chronic Disease Prevention and Health Promotion, Office on Smoking and Health; 2015.

http://bit.ly/cdc cessationindicators

Centers for Disease Control and Prevention. Surveillance and Evaluation Data Resources for Comprehensive Tobacco Control Programs. Atlanta, GA: U.S. Dept. of Health and Human Services, Centers for Disease Control and Prevention, National Center for Chronic Disease Prevention and Health Promotion, Office on Smoking and Health; 2014.

http://bit.ly/cdc\_evalresources

Centers for Disease Control and Prevention. *Using Evaluation to Improve Programs: Strategic Planning.*Atlanta, GA: U.S. Dept. of Health and Human Services, Centers for Disease Control and Prevention, National Center for Chronic Disease Prevention and Health Promotion, Division of Adolescent and School Health: 2008.

http://bit.ly/cdc\_strategicplanning

Community Anti-Drug Coalitions of America. *Planning Primer: Developing a Theory of Change, Logic Models, and Strategic and Action Plans.* Alexandria, VA: Community Anti-Drug Coalitions of America; 2010. http://bit.ly/cadca\_plan

Council on Linkages Between Academia and Public Health Practice. *Core Competencies for Public Health Professionals*. Washington, DC: Council on Linkages Between Academia and Public Health Practice; 2014. http://bit.ly/phf\_corecompetencies

Illinois Public Health Institute. *Developing a Local Health Department Strategic Plan: A How-To Guide*. Washington, DC: The National Association of County & City Health Officials; 2010. http://bit.ly/iphi\_strategicplan

Tobacco Technical Assistance Consortium. *The Power of Proof: An Evaluation Primer*. Atlanta, GA: Tobacco Technical Assistance Consortium; 2010.

http://bit.ly/ttac\_powerofproof

U.S. Department of Health and Human Services. *The Health Consequences of Smoking—50 Years of Progress. A Report of the Surgeon General.* Atlanta, GA: U.S. Dept. of Health and Human Services, Centers for Disease Control and Prevention, National Center for Chronic Disease Prevention and Health Promotion, Office on Smoking and Health; 2014.

http://bit.ly/sgr\_2014



# Websites

Center for Public Health Systems Science, Program Sustainability Assessment Tool

https://sustaintool.org

Centers for Disease Control and Prevention (CDC), CDC Learning Connection http://www.cdc.gov/learning

CDC, CDC TRAIN https://cdc.train.org

CDC, NCCDPHP Success Stories https://nccd.cdc.gov/nccdsuccessstories

CDC, Evaluate: SWOT Analysis Tool http://bit.ly/cdc swot

CDC, National State-Based Tobacco Control Programs, Work Plan Template http://bit.ly/cdc\_workplan

CDC, Smoking and Tobacco Use Surveillance and Evaluation

http://bit.ly/cdc\_tobaccoeval

CDC, Tips for Writing an Effective Success Story http://bit.ly/cdc\_storytips

GovLeaders.org, Tips for Change Agents http://govleaders.org/change\_agents.htm

National Association of County & City Health Officials, MAPP Framework http://bit.ly/naccho\_planning

National Association of County & City Health Officials, Your Individual Development Plan http://bit.ly/naccho\_devplan

Public Health Accreditation Board http://www.phaboard.org

Public Health Foundation, Core Competencies Tools http://bit.ly/phf tools

Smoking Cessation Leadership Center, Performance Partnership Model http://bit.ly/sclc\_performance Community Tool Box http://ctb.ku.edu

- Developing a Strategic Plan http://bit.ly/ctb\_strategicplan
- Building Leadership Toolkit http://bit.ly/ctb leadership
- Creating and Maintaining Partnerships Toolkit http://bit.ly/ctb\_partnerships
- Becoming an Effective Manager http://bit.ly/ctb\_manager
- Getting Grants and Financial Resources http://bit.ly/ctb\_financial
- Hiring and Training Key Staff http://bit.ly/ctb\_staff
- Evaluating the Initiative Toolkit http://bit.ly/ctb\_evaluate
- Strategies for Sustaining the Initiative http://bit.ly/ctb\_sustain

Tobacco Control Network http://tobaccocontrolnetwork.org

## **Case Studies**

#### Oregon

Oregon Public Health Division http://public.health.oregon.gov

Oregon Tobacco Prevention and Education Program <a href="http://bit.ly/oregon\_tobaccoprevention">http://bit.ly/oregon\_tobaccoprevention</a>

#### Minnesota

Minnesota Department of Health http://www.health.state.mn.us

Minnesota SHIP: The Statewide Health Improvement Program

http://www.health.state.mn.us/ship

Minnesota Tobacco Prevention and Control http://www.health.state.mn.us/divs/hpcd/tpc

#### REFERENCES



- Centers for Disease Control and Prevention. Best Practices for Comprehensive Tobacco Control Programs—2014. Atlanta, GA:
  US Dept of Health and Human Services, Centers for Disease Control and Prevention, National Center for Chronic Disease
  Prevention and Health Promotion, Office on Smoking and Health; 2014.
- 2. Lavinghouze R, Snyder K, Rieker P. The Component Model of Infrastructure: a practical approach to understanding public health program infrastructure. *American Journal of Public Health*. 2014;104(8):e14-e24.
- 3. Lavinghouze R, Snyder K, Rieker P, Ottoson, J. Consideration of an applied model of public health program infrastructure. *Journal of Public Health Management and Practice*. 2013;19(6):e28-e37.
- 4. National Community Anti-Drug Coalition Institute. *Planning Primer: Developing a Theory of Change, Logic Models, and Strategic and Action Plans.* Alexandria, VA: Community Anti-Drug Coalitions of America; 2010.
- 5. Ottoson J, Rivera M, DeGroff A, Hackley S, Clark C. On the road to the national objectives: a case study of diabetes prevention and control programs. *Journal of Public Health Management and Practice*. 2007;13(3):287-295.
- 6. Axner M. Building and sustaining relationships. Community Tool Box website. http://ctb.ku.edu/en/table-of-contents/leadership/leadership-functions/build-sustain-relationships/main. Accessed January 20, 2012.
- 7. The power of proof: an evaluation primer. Tobacco Technical Assistance Consortium website. http://ttac.org/services/power-of-proof/index.html. Accessed February 9, 2012.
- 8. MacDonald G, Starr G, Schooley M, Yee S, Klimowski K, Turner K. *Introduction to Program Evaluation for Comprehensive Tobacco Control Programs*. Atlanta, GA: US Dept of Health and Human Services, Centers for Disease Control and Prevention, National Center for Chronic Disease Prevention and Health Promotion, Office on Smoking and Health; 2001.
- 9. Infrastructure. Merriam-Webster website. http://www.merriam-webster.com/dictionary/infrastructure. Accessed July 9, 2013.
- 10. Keen TB, Ford N, eds. *Virginia School Health Guidelines*. Richmond, VA: Virginia Department of Health, Division of Child and Adolescent Health; 1999.
- 11. National Cancer Institute. *Evaluating ASSIST: A Blueprint for Understanding State-Level Tobacco Control*. Tobacco Control Monograph No. 17. Bethesda, MD: US Dept of Health and Human Services, National Institutes of Health, National Cancer Institute; 2006.
- 12. National Cancer Institute. *ASSIST: Shaping the Future of Tobacco Prevention and Control.* Tobacco Control Monograph No. 16. Bethesda, MD: US Dept of Health and Human Services, National Institutes of Health, National Cancer Institute; 2005.
- 13. Institute of Medicine of the National Academies. *The Future of the Public's Health in the 21st Century*. Washington, DC: The National Academies Press; 2003.
- 14. Public health infrastructure: overview. Healthy People 2020 website. https://www.healthypeople.gov/2020/topics-objectives/topic/public-health-infrastructure. Updated November 3, 2014. Accessed July 9, 2013.
- 15. The Association of State and Territorial Health Officials. *Budget Cuts Continue to Affect the Health of Americans*. Arlington, VA: The Association of State and Territorial Health Officials; 2014.
- 16. Tobacco Institute. *Overview of State ASSIST Programs*. San Francisco, CA: University of California, San Francisco, Legacy Tobacco Documents Library; 2009.
- 17. Fact sheet: public health infrastructure. Centers for Disease Control and Prevention website. http://www.cdc.gov/media/pressrel/fs020514.htm. Updated May 14, 2002. Accessed July 9, 2013.
- 18. Tobacco use: overview. Healthy People 2020 website. https://www.healthypeople.gov/2020/topics-objectives/topic/tobacco-use. Updated November 3, 2014. Accessed July 9, 2013.
- 19. Heifetz R. Leadership Without Easy Answers. Cambridge, MA: Harvard University Press; 1994.
- 20. Capwell EM, Butterfoss F, Francisco VT. Why evaluate? Health Promotion Practice. 2000;1(1):15-20.
- 21. Nagy J, Fawcett SB. Section 1: an overview of strategic planning or "VMOSA" (vision, mission, objectives, strategies, and action plans). Community Tool Box website. http://ctb.ku.edu/en/table-of-contents/structure/strategic-planning/vmosa/main. Accessed January 30, 2017.
- 22. Illinois Public Health Institute. *Developing a Local Health Department Strategic Plan: A How-To Guide*. Washington, DC: The National Association of County & City Health Officials; 2010.
- 23. Albuquerque M, Starr G, Schooley M, Pechacek T, Henson R. Advancing tobacco control through evidence-based programs. In: *Promising Practices in Chronic Disease Prevention and Control: A Public Health Framework for Action.* Atlanta, GA: US Dept of Health and Human Services, Centers for Disease Control and Prevention, National Center for Chronic Disease Prevention and Health Promotion; 2003.
- 24. Benefits of strategic planning. Strategic Marketing Services website. http://info.sms.uni.edu/blog/bid/124539/7-Benefits-of-Strategic-Planning. Accessed July 9, 2013.
- 25. Mittenthal R. Ten Keys to Successful Strategic Planning for Nonprofit and Foundation Leaders. New York, NY: TCC Group; 2015.
- 26. Centers for Disease Control and Prevention. Office on Smoking and Health Component Model of Infrastructure (CMI)

  Measurement Tool. Atlanta, GA: US Dept of Health and Human Services, Centers for Disease Control and Prevention, National
  Center for Chronic Disease Prevention and Health Promotion, Office on Smoking and Health; 2014.
- 27. Centers for Disease Control and Prevention. *National State-Based Tobacco Control Programs. Funding Opportunity Announcement DP15-1509*. Atlanta, GA: US Dept of Health and Human Services, Centers for Disease Control and Prevention, National Center for Chronic Disease Prevention and Health Promotion, Office on Smoking and Health; 2014.



- Centers for Disease Control and Prevention. A Practitioner's Guide for Advancing Health Equity: Community Strategies for Preventing Chronic Disease. Atlanta, GA: US Dept of Health and Human Services, Centers for Disease Control and Prevention, Division of Community Health; 2013.
- 29. Centers for Disease Control and Prevention. *DP15-1509 Work Plan Template Outline and Instructions*. Atlanta, GA: US Dept of Health and Human Services, Centers for Disease Control and Prevention, National Center for Chronic Disease Prevention and Health Promotion, Office on Smoking and Health; 2015.
- 30. Section 5. developing an action plan. Community Tool Box website. http://ctb.ku.edu/en/table-of-contents/structure/strategic-planning/develop-action-plans/main. Accessed February 26, 2013.
- 31. Centers for Disease Control and Prevention. *Using Evaluation to Improve Programs: Strategic Planning*. Atlanta, GA: US Dept of Health and Human Services, Centers for Disease Control and Prevention, National Center for Chronic Disease Prevention and Health Promotion, Division of Adolescent and School Health; 2008.
- 32. National state-based tobacco control programs. Centers for Disease Control and Prevention website. http://www.cdc.gov/tobacco/about/coop-agreements/state-based/index.htm. Updated March 9, 2015. Accessed November 17, 2015.
- 33. Centers for Disease Control and Prevention. *Designing and Implementing an Effective Tobacco Counter-Marketing Campaign*. Atlanta, GA: US Dept of Health and Human Services, Centers for Disease Control and Prevention, National Center for Chronic Disease Prevention and Health Promotion, Office on Smoking and Health; 2003.
- 34. Section 1: developing a plan for communication. Community Tool Box website. http://ctb.ku.edu/en/table-of-contents/participation/promoting-interest/communication-plan/main. Accessed November 14, 2014.
- 35. Centers for Disease Control and Prevention. *Developing an Effective Evaluation Plan: Setting the Course for Effective Program Evaluation.* Atlanta, GA: US Dept of Health and Human Services, Centers for Disease Control and Prevention, National Center for Chronic Disease Prevention and Health Promotion, Office on Smoking and Health; Division of Nutrition, Physical Activity, and Obesity; 2011.
- 36. Centers for Disease Control and Prevention. *Evaluate: SWOT Analysis Tool.* Atlanta, GA: US Dept of Health and Human Services, Centers for Disease Control and Prevention, Office for State, Tribal, Local, and Territorial Support; n.d.
- 37. Centers for Disease Control and Prevention. *Preventing Initiation of Tobacco Use: Outcome Indicators for Comprehensive Tobacco Control Programs—2014.* Atlanta, GA: US Dept of Health and Human Services, Centers for Disease Control and Prevention, National Center for Chronic Disease Prevention and Health Promotion, Office on Smoking and Health; 2014.
- 38. Centers for Disease Control and Prevention. *Promoting Quitting Among Adults and Young People: Outcome Indicators for Comprehensive Tobacco Control Programs–2015*. Atlanta, GA: US Dept of Health and Human Services, Centers for Disease Control and Prevention, National Center for Chronic Disease Prevention and Health Promotion, Office on Smoking and Health; 2015.
- 39. Bryson JM. Strategic Planning for Public and Nonprofit Organizations: A Guide to Strengthening and Sustaining Organizational Achievement. 3rd ed. San Francisco, CA: Jossey-Bass; 2004. Cited by: Illinois Public Health Institute. Developing a Local Health Department Strategic Plan: A How-To Guide. Washington, DC: The National Association of County & City Health Officials; 2010.
- 40. Understand sustainability. Program Sustainability Assessment Tool website. https://sustaintool.org/understand. Accessed October 16, 2014.
- 41. Calhoun A, Mainor A, Moreland-Russell S, Maier R, Brossart L, Luke D. Using the Program Sustainability Assessment Tool to assess and plan for sustainability. *Preventing Chronic Disease*. 2014;11:130185.
- 42. Luke DA, Calhoun A, Robichaux CB, Elliott MB, Moreland-Russell S. The Program Sustainability Assessment Tool: a new instrument for public health programs. *Preventing Chronic Disease*. 2014;11:130184.
- 43. Write your plan. Program Sustainability Assessment Tool website. https://sustaintool.org/plan/actionsteps. Published 2012. Accessed April 28, 2015.
- 44. MAPP framework. National Association of County & City Health Officials website. http://www.naccho.org/programs/public-health-infrastructure/mapp. Accessed February 1, 2017.
- 45. Slonim A, Callaghan C, Daily L, et al. Recommendations for integration of chronic disease programs: are your programs linked? *Preventing Chronic Disease*. 2007;4(2):A34.
- 46. Momin B, Neri A, Goode S, et al. Factors involved in the collaboration between the national comprehensive cancer control programs and tobacco control programs: a qualitative study of 6 states, United States, 2012. *Preventing Chronic Disease*. 2015;12(E83).
- 47. National Strategic Planning Committee. *Strategic Planning Toolkit: A Deliverable from the National Strategic Planning Committee 2006-2010*. Washington, DC: The Links, Incorporated; 2010.
- 48. Connolly PM. Maximizing Foundation Effectiveness: Aligning Program Strategy, Organizational Capacity, Strategic Planning, and Performance Assessment to Achieve Success. New York, NY: TCC Group; 2008.
- 49. SWOT analysis. Minnesota Department of Health website. http://www.health.state.mn.us/divs/opi/qi/toolbox/swot.html#image. Accessed October 16, 2014.
- 50. The Health DATA Program. *Performing a Community Assessment: Step 2: Determine Your Focus.* Los Angeles, CA: UCLA Center for Health Policy Research; 2012.

#### REFERENCES



- 51. Centers for Disease Control and Prevention. *Evaluation Guide: Writing SMART Objectives*. Atlanta, GA: US Dept of Health and Human Services, Centers for Disease Control and Prevention, National Center for Chronic Disease Prevention and Health Promotion, Division for Heart Disease and Stroke Prevention; n.d.
- 52. Czabanowska K. Leadership in public health: reducing inequalities and improving health. Eurohealth International. 2014;20(3).
- 53. Avolio BJ, Bass BM. Individual consideration viewed at multiple levels of analysis: a multi-level framework for examining the diffusion of transformational leadership. *Leadership Quarterly*. 1995;6(2):199-218.
- 54. Pertshuk M. Introduction Summary of Leadership Taxonomy. Atlanta, GA: Tobacco Control Network; 2011.
- 55. Centers for Disease Control and Prevention. *Best Practices User Guide: Coalitions. State and Community Interventions.* Atlanta, GA: US Dept of Health and Human Services, Centers for Disease Control and Prevention, National Center for Chronic Disease Prevention and Health Promotion, Office on Smoking and Health, 2010.
- 56. Nagy J. Learning from and contributing to constituents. Community Tool Box website. http://ctb.ku.edu/en/tablecontents/chapter14\_section8.aspx. Accessed January 20, 2012.
- 57. Gebbie K, Rosenstock L, Hernandez LM, eds. Who Will Keep the Public Healthy? Educating Public Health Professionals for the 21st Century. Washington, DC: Institute of Medicine; 2003.
- 58. Association of State and Territorial Health Officials website. http://www.astho.org/. Accessed October 16, 2014.
- 59. Foster-Fishman P, Berkowitz S, Lounsbury D, Jacobson S, Allen N. Building collaborative capacity in community coalitions: a review and integrative framework. *American Journal of Community Psychology*. 2001;29(2):241-261.
- 60. Axner M. Learning how to be a community leader. Community Tool Box website. http://ctb.ku.edu/en/table-of-contents/leadership/leadership-functions/become-community-leader/main. Accessed April 28, 2015.
- 61. Marshall L, Kuiper N, Lavinghouze S. Strategies to support tobacco cessation and tobacco-free environments in mental health and substance abuse facilities. *Preventing Chronic Disease*. 2015;12:E167.
- 62. Pertschuk M. Lessons in tobacco control advocacy leadership. In: Boyle P, Gray N, Henningfield J, Seffrin J, Zatonski W, eds. *Tobacco and Public Health: Science and Policy*. Oxford, England: Oxford University Press; 2004.
- 63. Rabinowitz P. Section 1: styles of leadership. Community Tool Box website. http://ctb.ku.edu/en/table-of-contents/leadership/leadership-ideas/leadership-styles/main. Accessed March 3, 2016.
- 64. Miller K. Industry and country effects on manager's perceptions of environmental uncertainties. *Journal of International Business Studies*. 1993;24(4):693-714.
- 65. Chemers M. An Integrative Theory of Leadership. Mahwah, NJ: Lawrence Erlbaum Associates, Inc; 1997.
- 66. Butterfoss FD. Coalitions and Partnerships in Community Health. San Francisco, CA: Jossey-Bass; 2007.
- 67. National Cancer Institute. *Making Health Communication Programs Work*. Bethesda, MD: US Dept of Health and Human Services, National Institutes of Health, National Cancer Institute; 2004.
- 68. Center for Public Health Systems Science. *Reducing Cheap Tobacco & Youth Access: New York City. Innovative Point-of-Sale Policies: Case Study #3.* St. Louis, MO: The Center for Public Health Systems Science at the Brown School at Washington University in St. Louis and the National Cancer Institute at the National Institutes of Health; 2015.
- 69. Crisp BR, Swerissen H, Duckett SJ. Four approaches to capacity building in health: consequences for measurement and accountability. *Health Promotion International*. 2000;15(2):99-107.
- 70. Dukes EF. Reaching Higher Ground: A Guide for Preventing, Preparing for, and Transforming Conflict for Tobacco Control Coalitions. Solomon N, ed. Atlanta, GA: Tobacco Technical Assistance Consortium; 2010.
- 71. Rabinowitz P. Coalition building I: starting a coalition. Community Tool Box website. http://ctb.ku.edu/en/table-of-contents/assessment/promotion-strategies/start-a-coalition/main. Accessed January 27, 2012.
- 72. Kassler WJ, Goldsberry YP. The New Hampshire Public Health Network: creating local public health infrastructure through community-driven partnerships. *Journal of Public Health Management and Practice*. 2005;11(2):150-157.
- 73. Centers for Disease Control and Prevention. *Fundamentals of Evaluating Partnerships: Evaluation Guide.* Atlanta, GA: US Dept of Health and Human Services, Centers for Disease Control and Prevention, National Center for Chronic Disease Prevention and Health Promotion, Division for Heart Disease and Stroke Prevention; 2008.
- Creating and maintaining partnerships. Community Tool Box website. http://ctb.ku.edu/en/creating-and-maintaining-partnerships. Accessed April 27, 2015.
- 75. Berkowitz B, Schultz J. Involving key influentials in the initiative. Community Tool Box website. http://ctb.ku.edu/en/table-of-contents/participation/encouraging-involvement/key-influentials/main. Accessed April 27, 2015.
- 76. Boydell L. Partnerships: A Literature Review. Dublin, Ireland: Institute of Public Health in Ireland; 2007.
- 77. Griffith DM, Allen JO, DeLoney EH, et al. Community-based organizational capacity building as a strategy to reduce racial health disparities. *Journal of Primary Prevention*. 2010;31:31-39.
- 78. Centers for Disease Control and Prevention. *Partnership Evaluation: Guidebook and Resources*. Atlanta, GA: US Dept of Health and Human Services, Centers for Disease Control and Prevention, National Center for Chronic Disease Prevention and Health Promotion, Division of Nutrition, Physical Activity, and Obesity 2011.
- 79. CA Healthy Cities and Communities program. Center for Civic Partnerships website. http://www.civicpartnerships.org/#!ca-healthy-cities-and-communities-progra/cjhg. Accessed April 24, 2015.



- 80. Evaluation of the 5 year expansion program of California Healthy Cities and Communities. Center for Civic Partnerships website. http://www.civicpartnerships.org/#!5-year-eval-chcc/c17ms. Accessed April 24, 2015.
- 81. Kegler MC, Norton BL, Aronson RE. Achieving organizational change: findings from case studies of 20 California Healthy Cities and Communities coalitions. *Health Promotion International*. 2008;23(2):109-118.
- 82. NYC Coalition for a Smoke-Free City website. Retrieved from http://nycsmokefree.org/. Accessed November 17, 2014.
- 83. Our community partners. Manhattan Smoke-Free Partnership website. http://www.nycsmokefree.org/manhattan-calendar. Accessed November 20, 2014.
- 84. Smoke-free housing: a resolution in Queens. NYC Coalition for a Smoke-Free City website. http://nycsmokefreeblog. org/2014/11/12/smoke-free-housing-a-resolution-in-queens/. Published November 12, 2014. Accessed December 1, 2014.
- 85. Good partners make sense. NYC Coalition for a Smoke-Free City website. http://nycsmokefreeblog.org/2013/02/21/good-partners-make-good-sense/#more-517. Published February 21, 2013. Accessed December 10, 2014.
- 86. Smoke-free housing summit: keeping the momentum. NYC Coalition for a Smoke-Free City website. http://nycsmokefreeblog.org/2014/07/16/smoke-free-housing-summit-keeping-the-momentum/#more-1152. Published July 16, 2014. Accessed December 1, 2014.
- 87. New media campaign targets the Chinese community. NYC Coalition for a Smoke-Free City website. http://nycsmokefreeblog.org/2014/06/18/new-media-campaign-targets-the-chinese-community/. Published June 18, 2014. Accessed December 1, 2014.
- 88. Smoking and the LGBT community. NYC Coalition for a Smoke-Free City website. http://nycsmokefreeblog.org/2014/06/13/smoking-and-the-lgbt-community/. Published June 13, 2014. Accessed March 10, 2015.
- 89. Slack N, Chambers S, Johnston R. Operations Management. 3rd ed. Upper Saddle River, NJ: Prentice Hall; 2007.
- 90. Funding stability. Program Sustainability Assessment Tool website. https://sustaintool.org/understand/funding-stability. Published 2012. Accessed April 28, 2015.
- 91. Nelson DE, Reynolds JH, Luke DA, et al. Successfully maintaining program funding during trying times: lessons from tobacco control programs in five states. *Journal of Public Health Management and Practice*. 2006;13(6):612-620.
- 92. Akerlund KM. Prevention program sustainability: the state's perspective. Journal of Community Psychology. 2000;28(3):353-362.
- 93. Legacy. Sustainability Beyond Dollars: Organizations Achieving Long-Term Success in Community-Based Tobacco Control. Washington, DC: Legacy; n.d.
- 94. Frieden TR. A framework for public health action: the health impact pyramid. *American Journal of Public Health*. 2010;100(4):590-595.
- 95. Centers for Disease Control and Prevention. *Policy and Environmental Change: New Directions for Public Health.* Atlanta, GA: Centers for Disease Control and Prevention and Association of State and Territorial Directors of Health Promotion and Public Education; 2001.
- 96. Strategies for sustaining the initiative. Community Tool Box website. http://ctb.ku.edu/en/table-of-contents/sustain/long-term-institutionalization/sustainability-strategies/main. Accessed January 31, 2012.
- 97. LaPelle NR, Zapka J, Ockene JK. Sustainability of public health programs: the example of tobacco treatment services in Massachusetts. *American Journal of Public Health*. 2006;96(8):1363-1369.
- 98. Lavinghouze R, Webb Price A, Smith K. The program success story: a valuable tool for program evaluation. *Health Promotion Practice*. 2007;8(4):323-331.
- 99. Council on Linkages Between Academia and Public Health Practice. *Core Competencies for Public Health Professionals*. Washington, DC: Council on Linkages Between Academia and Public Health Practice; 2014.
- 100. Association of State and Territorial Dental Directors Leadership Committee. *ASTDD Competencies for State Oral Health Programs*. Reno, NV: Association of State and Territorial Dental Directors; 2009.
- 101. Core competencies tools. Public Health Foundation website. http://www.phf.org/programs/corecompetencies/Pages/Core\_Public\_Health\_Competencies\_Tools.aspx. Accessed October 22, 2014.
- 102. Gebbie KM, Turnock BJ. The public health workforce, 2006: new challenges. Health Affairs. 2006;25(4):923-933.
- 103. National Association of County & City Health Officials. Local Health Department Job Losses and Program Cuts: Findings from January 2011 Survey and 2010 National Profile Study. Washington, DC: National Association of County & City Health Officials; 2011.
- 104. Chapter 10: hiring and training key staff of community organizations. Community Tool Box website. http://ctb.ku.edu/en/table-of-contents/structure/hiring-and-training. Accessed March 3, 2016.
- 105. Competency assessments for public health professionals. Public Health Foundation website. http://www.phf.org/resourcestools/Pages/Competency\_Assessments\_For\_Public\_Health\_Professionals.aspx. Accessed March 3, 2016.
- 106. Tobacco control programs. Centers for Disease Control and Prevention website. https://www.cdc.gov/tobacco/stateandcommunity/tobacco\_control\_programs/index.htm. Updated February 10, 2014. Accessed January 30, 2017.
- 107. Spotlight archive: tobacco control. Centers for Disease Control and Prevention website. http://www.cdc.gov/learning/archive/tobacco\_control.html. Updated May 1, 2012. Accessed October 22, 2014.
- 108. CDC TRAIN. Centers for Disease Control and Prevention website. http://cdc.train.org. Updated October 22, 2014. Accessed October 22, 2014.

#### REFERENCES



- 109. Your individual development plan. National Association of County & City Health Officials website. http://archived.naccho.org/topics/workforce/loader.cfm?csModule=security/getfile&pageid=267923. Accessed March 3, 2016.
- 110. National Association of County & City Health Officials. 2010 Program and Funding Guidelines for Comprehensive Local Tobacco Control Programs. Washington, DC: National Association of County & City Health Officials; 2011.
- 111. Centers for Disease Control and Prevention. *Introduction to Program Evaluation for Public Health Programs: A Self-Study Guide.* Atlanta, GA: US Dept of Health and Human Services, Centers for Disease Control and Prevention, Office of the Director, Office of Strategy and Innovation; 2011.
- 112. Surveillance and evaluation. Centers for Disease Control and Prevention website. http://www.cdc.gov/tobacco/stateandcommunity/tobacco\_control\_programs/surveillance\_evaluation/index.htm. Updated August 8, 2014. Accessed April 28, 2015.
- 113. Milstein B, Wetterhall S; CDC Evaluation Working Group. A framework for program evaluation: a gateway to tools. Community Tool Box website. http://ctb.ku.edu/en/table-of-contents/evaluate/evaluation/framework-for-evaluation/main. Accessed October 14, 2014.
- 114. Treiber J, Cassady D, Kipke R, Kwon N, Satterlund T. Building the evaluation capacity of California's local tobacco control programs. *Health Promotion Practice*. 2011;12(6)(suppl 2):118S-124S.
- 115. Centers for Disease Control and Prevention. *Developing an Effective Evaluation Report: Setting the Course for Effective Program Evaluation*. Atlanta, GA: US Dept of Health and Human Services, Centers for Disease Control and Prevention, National Center for Chronic Disease Prevention and Health Promotion, Office on Smoking and Health; Division of Nutrition, Physical Activity, and Obesity; 2013.
- 116. Lavinghouze RS, Price AW. *Impact and Value: Telling your Program's Story*. Atlanta, GA: US Dept of Health and Human Services, Centers for Disease Control and Prevention, National Center for Chronic Disease Prevention and Health Promotion, Division of Oral Health; 2007.
- 117. Tips for writing an effective success story. Centers for Disease Control and Prevention website. http://www.cdc.gov/oralhealth/state\_programs/success-story-tips.htm. Updated July 10, 2013. Accessed October 23, 2014.
- 118. DCH success stories: success story reporting made easier. Centers for Disease Control and Prevention website. https://apps.nccd.cdc.gov/dchsuccessstories/default.aspx. Accessed October 23, 2014.
- 119. Kohn M. Funding for Oregon's tobacco prevention efforts is stalled. Oregon Department of Human Services website. http://www.oregon.gov/dhs/Pages/news2005news/2005-1205.aspx. Published 2005. Accessed August 20, 2013.
- 120. About TOFCO: our mission and history. Tobacco-Free Coalition of Oregon, Inc. website. http://tobaccofreeoregon.org/about. Accessed August 21, 2013.
- 121. Lum K, Glantz SA. *The Cost of Caution: Tobacco Industry Political Influence and Tobacco Policy Making in Oregon 1997-2007*. San Francisco, CA: University of California, San Francisco, School of Medicine, Center for Tobacco Control Research and Education; 2007.
- 122. Oregon tobacco facts 2013. Oregon Health Authority, Public Health Division, Tobacco Prevention and Education Program website. https://public.health.oregon.gov/PreventionWellness/TobaccoPrevention/Pages/oregon-tobacco-facts.aspx. Accessed January 30, 2017.
- 123. BRFSS prevalence & trends data. Centers for Disease Control and Prevention, National Center for Chronic Disease Prevention and Health Promotion, Division of Population Health website. https://nccd.cdc.gov/BRFSSPrevalence/rdPage.aspx?rdReport=DPH\_BRFSS.ExploreByTopic&islClass=CLASS17&islTopic=Topic15&islYear=2015&go=GO. Published 2015. Accessed January 24, 2017.
- 124. Statewide Health Improvement Program. *The Minnesota Statewide Health Improvement: SHIP Progress Brief Year 3.* St. Paul, MN: Minnesota Department of Health, Office of Statewide Health Improvement Initiatives, Statewide Health Improvement Program; 2013.
- 125. Minnesota Department of Health. Statewide Health Improvement Program: Report to the Minnesota Legislature. FY 2014-15 (2013-JUNE 2015). St. Paul, MN: Minnesota Department of Health, Office of Statewide Health Improvement Initiatives; 2016.
- 126. National Cancer Institute. *Greater than the Sum: Systems Thinking in Tobacco Control. Tobacco Control Monograph No. 18.*Bethesda, MD: US Dept of Health and Human Services, National Institutes of Health, National Cancer Institute; 2007. NIH publication 06-6085.
- 127. Reducing tobacco use and secondhand smoke exposure: comprehensive tobacco control programs. The Guide to Community Preventive Services website. http://www.thecommunityguide.org/tobacco/RRcomprehensive.html. Updated September 29, 2014. Accessed October 23, 2014.
- 128. US Department of Health and Human Services. *The Health Consequences of Smoking—50 Years of Progress. A Report of the Surgeon General.* Atlanta, GA: US Dept of Health and Human Services, Centers for Disease Control and Prevention, National Center for Chronic Disease Prevention and Health Promotion, Office on Smoking and Health; 2014.
- 129. Farrelly MC, Pechacek TF, Thomas KY, Nelson D. The impact of tobacco control programs on adult smoking. *American Journal of Public Health*. 2008;98(2):304-309.



- 130. Riordan M. *The Impact of Reductions to State Tobacco Control Program Funding*. Washington, DC: Campaign for Tobacco-Free Kids; 2012.
- 131. Centers for Disease Control and Prevention. Effect of ending an antitobacco youth campaign on adolescent susceptibility to cigarette smoking -- Minnesota, 2002-2003. MMWR Morbidity and Mortality Weekly Report. 2004;53(14):301-304.
- 132. Dietz NA, Westphal L, Arheart KL, et al. Changes in youth cigarette use following the dismantling of an antitobacco media campaign in Florida. *Preventing Chronic Disease*. 2010;7(3):A65.
- 133. Niederdeppe J, Farrelly M, Hersey J, Davis K. Consequences of dramatic reductions in state tobacco control funds: Florida, 1998-2000. *Tobacco Control*. 2008;17(3):205-210.
- 134. Tobacco 101: A comprehensive guide to training public health practitioners on the basics of tobacco control. Tobacco Technical Assistance Consortium website. http://www.ttac.org/services/Tobacco\_101/introduction.html. Published 2004. Updated 2013. Accessed February 20, 2012.

This document was produced for the Centers for Disease Control and Prevention by the Center for Public Health Systems Science (CPHSS) at the Brown School at Washington University in St. Louis.

#### Suggested citation:

Centers for Disease Control and Prevention. *Best Practices User Guide: Program Infrastructure in Tobacco Prevention and Control.* Atlanta: U.S. Department of Health and Human Services, Centers for Disease Control and Prevention, National Center for Chronic Disease Prevention and Health Promotion, Office on Smoking and Health, 2017.

#### Ordering information:

To download or order copies of this report, go to www.cdc.gov/tobacco or to order single copies, call toll-free 1-800-CDC-INFO or 1-800-232-4636.

#### More information:

For more information about tobacco control and prevention, visit CDC's Smoking & Tobacco Use website at www.cdc.gov/tobacco.